

A.S. IN RADIOGRAPHY STUDENT HANDBOOK

2018 - 2019

Northwest Florida State College 100 College Boulevard Niceville, FL 32578 Phone 850.279.6444 • Fax 850.729.6460

NOTICE OF EQUAL ACCESS/EQUAL OPPORTUNITY AND NONDISCRIMINATION

Northwest Florida State College is dedicated to the concepts of equity and equal opportunity. It is the specific intention of the college not to discriminate on the basis of age, color, ethnicity, disability, marital status, national origin, race, pregnancy, religion, genetic information, or gender, in its employment practices or in the admission and treatment of students in its programs or activities.

Title IX of the Education Amendments of 1972 (20 U.S.C. ss1681) is an all-encompassing federal law that prohibits discrimination based on the sex of students, employees, and third parties when appropriate, of educational institutions which receive federal financial assistance. Sexual harassment of students, which includes acts of sexual violence, is a form of sex discrimination prohibited by Title IX. Northwest Florida State College complies with all aspects of this and other federal and state laws regarding non-discrimination.

Anyone with questions about compliance or a complaint regarding harassment or discrimination, including sexual harassment and sexual violence of Title IX, should contact the

College's Equity Coordinator using the following contact information:

Roberta Mackey Director of Human Resources/Equity Coordinator 100 College Blvd., Niceville, FL 32578 Administration Building, Human Resources (850) 729-5365 mackeyr@nwfsc.edu

Revised 2013/2014/2015/2016/2017/2018* Table of Contents

Welcome Letter	7
Introduction	8
Accreditation	8
JRCERT "Program Standards"	9
Standard One: Integrity	9
Standard Two: Resources	9
Standard Three: Curriculum and Academic Practices	9
Standard Four: Health and Safety	9
Standard Five: Assessment	9
Standard Six: Institutional/Programmatic Data	9
JRCERT Reporting Allegations	10
ARRT	10
ARRT Code of Ethics	10
ASRT	11
Northwest Florida State College Radiography Program Mission	11
Radiography Program Goals/Student Learning Outcomes/Program Outcomes	12
Radiography Program Outcomes	12
Program Effectiveness	12
Student Learning Outcome Assessment Tool/Schedule	13
Program Admissions Process and Requirements	13
Transfer Admissions Process and Requirements	13
Readmission Process	14
Program Advisory Board	14
Radiography Program Contact List	15
Clinical Sites	16
NWFSC Radiography Program Organizational Chart.	17
NWFSC Academic Affairs Organizational Chart	18
Grievance Process/Chain of Command	19
Radiography Student Complaint	19
Students Rights/Responsibilities	19
Disability Support Services	20
Cell Phones & other Communication Devices	20
College and Student Handbook	20
State and National Regulations	21
Background Checks	21
Legal Responsibilities	21
Essential Functions and Performance Standards for the Radiography Course of Study*	22
Communication	22
Mobility	22

Motor Skills2	22
Physical Strength and Stamina2	22
Hearing2	22
Visual2	22
Tactile2	22
Critical, Logical, and Analytical Thinking2	22
Computer Literacy2	22
Interpersonal2	22
Program of Study2	23
Radiography Courses (Total 57 Core Credits)2	23
Approximate Costs	23
Purchases	23
Energized Lab on campus2	24
Emergency Closing	24
Student Faculty Communication	25
GRADING POLICY	25
Radiography Program Academic Standards2	25
Academic Requirements2	
Incomplete	26
Advising2	
Program Expectation Policies2	
Professional Behavior	
Demonstrate dependability and punctuality2	27
Work effectively and respectfully in the clinical setting	
Work effectively and respectfully with peers and instructors	
demonstrating mature communication skills2	27
Assume responsibility for personal and professional growth and learning2	
Attendance Policy - Classroom	
Sample Classroom Attendance Policy	28
Academic Resources	
Faculty Offices	28
CLINICAL REQUIREMENTS	29
CastleBranch	
Trajecsys	31
Clinical Education	32
Clinical Ratios	
Clinical Orientation	
Clinical Placement	
Transportation	
Clinical Assignments	
Clinical Hours	
Clinical Conferences	33

PROGRAM COMPETENCY SEQUENCE	34
Classroom	34
Laboratory	34
Clinical Participation	34
Clinical Competency	35
CLINICAL COMPETENCY	35
CLINICAL SUPERVISION AND OBSERVATION POLICY	35
Direct Supervision	35
Indirect Supervision	35
Repeat Radiograph Policy	35
CLINICAL SIMULATION POLICY	35
OBSERVATION EXPECTATIONS	36
CLINICAL APPEARANCE POLICY	36
Clinical Appearance	36
Clinical Attire	36
Dress Code	36
A. Female Uniform	36
B. Male Uniform	37
C. Accessories	37
D. Cosmetics and Scents	37
E. Items required for every clinical day	37
F. Articles NOT allowed to be carried on student during clinical hours	38
G. Students who use tobacco products	38
Other Dress Code Considerations	
CLINICAL ATTENDANCE POLICY	38
OTHER CLINICAL CONSIDERATIONS	39
CLINICAL HEALTH POLICY- HEALTH REQUIREMENTS	40
Health Certificate	40
Tuberculin Skin Test (Mantoux)	40
Tdap	40
Measles (Rubeola)	40
Mumps	40
Rubella	40
Hepatitis B	40
Influenza	40
10-Panel Drug Screen	40
Personal Assumption of Responsibility for Disease &/or Injury	41
Sudden Illness or Exposure to Communicable Disease	41
Accident	41
Illness	41
Substance Use &/or Abuse	42
HEALTH SERVICES	42

Cardiopulmonary Resuscitation (CPR) Certification	42
Documentation of Health and Safety Requirements	42
CRITICAL INCIDENT POLICY	42
Definition	42
Examples of Critical Incident Behaviors	43
Reporting Critical Incidents	43
CLINICAL ORIENTATION POLICY	43
SMOKING POLICY	44
RADIATION SAFETY POLICY	44
Radiation Exposure Reports	45
Radiation Practice for the Student	
Radiation Practice for the Patient.	46
POLICY FOR PREGNANT STUDENTS	47
Introduction	47
Declared Pregnant Student	
Use of Protective Devices	
Nuclear Regulatory Commission Position	
Declaration of Pregnancy Form	
Withdrawal of Pregnancy Declaration Form	
SAFETY RULES FOR CLINICAL PRACTICE	
MRI SAFETY POLICY	
CERTIFICATION PROCEDURES	
FORMS	
Handbook Policy Acknowledgement Form	
HIPAA Form	
Release of Information	
Permission to Use Photographs and/or Other Personal Information	
Student Check List	
MRI Safety Document	
Health Certificate	
Health Screening for TB	65
Declination for Hep B	66

WELCOME LETTER

To the Prospective Student, or to the Incoming Radiologic Technologic Student:

We are pleased that you are considering becoming a student in the Radiography Program at Northwest Florida State College (NWFSC). If you have already been accepted to the program, we congratulate and welcome you. We are very proud of the program and the achievements of its' graduates. As a new radiography student (or as you consider becoming one) we hope to assist you in becoming a highly competent radiographer. We use the word "assist" to help you understand that you are responsible for successfully completing the six semester program, as well as passing the American Registry of Radiologic Technology (ARRT) examination. This Handbook has been written to provide you with program guidelines and helpful information. Please note: The policies and procedures contained within this document are only applicable to students matriculated into the Radiography Program.

Since this experience will probably be a very different learning experience than any you have encountered before, we expect that you will become familiar with all College, and program policies. These policies encompass the professional, clinical and academic behaviors that are to be explicitly followed. It is your responsibility to become knowledgeable of the contents within this Handbook. You will sign a statement (handbook agreement) verifying that you do understand the contents of the Handbook, and that you do agree to abide by the guidelines set forth within.

That form will be retained for the duration of your participation in the program. As such, this handbook has not been written to replace the Student Code of Conduct, The College Catalog, the Procedures and Policies Manual, or any other official college document. It is to be considered a supplement to those documents. All Radiography students are subject to the current rules and regulations set forth by NWFSC, as well as the contents of this handbook.

During your radiography education, the program faculty will strive to prepare you to become a professional radiographer who is eligible to sit for the national certification examination. However, graduation does not guarantee passage of the exam nor does it guarantee you will find local employment as a radiographer. This health care career program is one which takes much time and dedication on your part. Realizing this, we would like to wish you all success as you make a commitment to yourselves, and this course of study, for the next two years. Also, let us offer our assistance in helping you make these upcoming years fulfilling ones. We believe that your graduation from this program and your successful career in the field will be the reward for all of your efforts.

Sincerely,

Grace Stewart, MLS, RT (R) (CT) Program Director

Ursula Hummel, BSRT (R) (CT) Clinical Coordinator

INTRODUCTION

The Radiography program is a sequence of courses that prepares students for employment in imaging departments and related businesses and industries. Learning opportunities develop academic, technical and professional knowledge and skills required for job acquisition, retention, and advancement. The program emphasizes a combination of didactic and clinical instruction to develop skills necessary for successful employment. This training also emphasizes the "soft skills" necessary to be a successful radiographer.

Program graduates receive an Associates of Science in Radiography degree, have the qualifications of an entry level radiographer and are eligible to apply for the radiography certification examination of the American Registry of Radiologic Technologists (ARRT). The school reserves the right to refuse any student participation in this examination on the basis of unsatisfactory scholastic or clinical achievement and/or poor attendance.

The program is 6 semesters in length and includes didactic and clinical courses. Clinical rotations are completed at various clinical education sites. The staff and administration of the clinical affiliates provide support and assistance in maintaining the quality of the educational program.

Information in this handbook is subject to change. Students will be informed of these changes as they occur.

ACCREDITATION

Northwest Florida State College is accredited by the Commission on Colleges of the Southern Association of Colleges and Schools (SACSCOC). The radiography curriculum is based on the curriculum published by the American Society of Radiologic Technologists (ASRT) and the Florida Department of Education (FLDOE), which has recently adopted the ASRT Curriculum frameworks. A copy of these documents may be found in the Radiography Program Director's Office or online. Any student, who satisfactorily completes the training program and other courses necessary and is recommended by the Program Director, is eligible to take the certifying examination of the ARRT. The requirements for the ARRT exam can be found at https://www.arrt.org/docs/default-source/handbooks/arrt-2018-primary-handbook.pdf?sfvrsn=12. Additionally, the January 2017 Content specifications can be found at https://www.arrt.org/docs/default-source/discipline- documents/radiography/rad-content-specifications.pdf?sfvrsn=22. Clinical requirements can be found at https://www.arrt.org/docs/default-source/discipline-documents/radiography/rad-competency- requirements.pdf?sfvrsn=20.

Additionally, Northwest Florida State College is seeking programmatic accreditation from the Joint Review Commission on Education in Radiologic Technology (JRCERT). More information about JRCERT accreditation can be found at: The Joint Review Committee on Education in Radiologic Technology 20 N. Wacker Dr., Suite 2850, Chicago, IL 60606-3182, **312-704-5300** www.jrcert.org.

JRCERT "PROGRAM STANDARDS"

A copy of the JRCERT "PROGRAM STANDARDS" is posted on the bulletin boards in Building 420, Rm 315. They are also available in this Student Handbook, and on the JRCERT website at: http://www.jrcert.org/programs-faculty/jrcert-standards/

Standard One: Integrity

The program demonstrates integrity in the following:

- Representations to communities of interest and the public,
- Pursuit of fair and equitable academic practices, and
- Treatment of, and respect for, students, faculty, and staff.

Standard Two: Resources

The program has sufficient resources to support the quality and effectiveness of the educational process.

Standard Three: Curriculum and Academic Practices

The program's curriculum and academic practices prepare students for professional practice.

Standard Four: Health and Safety

The program's policies and procedures promote the health, safety, and optimal use of radiation for students, patients, and the general public.

Standard Five: Assessment

The program develops and implements a system of planning and evaluation of student learning and program effectiveness outcomes in support of its mission.

Standard Six: Institutional/Programmatic Data

The program complies with JRCERT policies, procedures, and STANDARDS to achieve and maintain specialized accreditation.

JRCERT REPORTING ALLEGATIONS- FROM THE JRCERT WEBSITE

https://www.jrcert.org/students/process-for-reporting-allegations/ https://www.jrcert.org/students/process-for-reporting-allegations/report-an-allegation/

From the JRCERT Website:

The JRCERT is required to be responsive to allegations of non-compliance with any of its Standards. Please be advised the JRCERT cannot advocate on behalf of any one student. An investigation into allegations of non-compliance addresses only the program's compliance with accreditation standards and will not affect the status of any individual student. The JRCERT takes seriously and follows up appropriately any allegation that an accredited program is not maintaining compliance with its accreditation standards. Before the JRCERT will take action to investigate the program, however, it must be assured that the complainant has addressed the matter internally. Did you follow the program's/institution's due process through to its final appeal? If you have addressed the matter internally and wish to make a formal complaint, please complete an allegations reporting form. The allegations must reference the specific accreditation standards/objectives with which you believe the program to be in non-compliance. The Standards for an Accredited Program in Radiologic Sciences can be found under the Program and Faculty menu.

AMERICAN REGISTRY OF RADIOLOGIC TECHNOLOGISTS (ARRT)

https://www.arrt.org/

The American Registry of Radiologic Technologists (ARRT) is the world's largest credentialing organization that seeks to ensure high quality patient care in medical imaging, interventional procedures, and radiation therapy. The ARRT test and certify technologists and administer continuing education and ethics requirements for their annual registration.

ARRT CODE OF ETHICS

The Code of Ethics forms the first part of the *Standards of Ethics*. The American Registry of Radiologic Technologists' Code of Ethics shall serve as a guide by which Registered Technologists and Applicants may evaluate their professional conduct as it relates to patients, health care consumers, employers, colleagues, and other members of the health care team. The Code of Ethics is intended to assist Registered Technologists and Applicants in maintaining a high level of ethical conduct and in providing for the protection, safety, and comfort of patients.

- 1. The radiologic technologist acts in a professional manner, responds to patient needs, and supports colleagues and associates in providing quality patient care.
- 2. The radiologic technologist acts to advance the principal objective of the profession to provide services to humanity with full respect for the dignity of mankind.
- 3. The radiologic technologist delivers patient care and service unrestricted by the concerns of personal attributes or the nature of the disease or illness, and without discrimination on the basis of sex, race, creed, religion, or socio-economic status.
- 4. The radiologic technologist practices technology founded upon theoretical knowledge and concepts, uses equipment and accessories consistent with the purposes for which they were designed, and employs procedures and techniques appropriately.
- 5. The radiologic technologist assesses situations; exercises care, discretion, and judgment; assumes responsibility for professional decisions; and acts in the best interest of the patient.
- 6. The radiologic technologist acts as an agent through observation and communication to obtain pertinent information for the physician to aid in the diagnosis and treatment of the patient and recognizes that interpretation and diagnosis are outside the scope of practice for the profession.

- 7. The radiologic technologist uses equipment and accessories, employs techniques and procedures, performs services in accordance with an accepted standard of practice, and demonstrates expertise in minimizing radiation exposure to the patient, self, and other members of the healthcare team.
- 8. The radiologic technologist practices ethical conduct appropriate to the profession and protects the patient's right to quality radiologic technology care.
- 9. The radiologic technologist respects confidences entrusted in the course of professional practice, respects the patient's right to privacy, and reveals confidential information only as required by law or to protect the welfare of the individual or the community.
- 10. The radiologic technologist continually strives to improve knowledge and skills by participating in continuing education and professional activities, sharing knowledge with colleagues, and investigating new aspects of professional practice

Notes:

A student who has been convicted of a felony or misdemeanor (or pled to lesser charge) may be prohibited from taking the certification examination. A pre-application form to determine eligibility by ARRT is available on the NWFSC Radiography website and at www.arrt.org.

AMERICAN SOCIETY OF RADIOLOGIC TECHNOLOGISTS (ASRT)

The Florida Department of Education recognizes the ASRT curriculum as the curriculum for radiography programs in Florida. http://www.asrt.org

> The mission of the American Society of Radiologic Technologists (ASRT) is to advance the medical imaging and radiation therapy profession and to enhance the quality of patient care. NWFSC utilizes the ASRT curriculum framework for the Radiography Program.

NORTHWEST FLORIDA STATE COLLEGE MISSION AND VALUES https://www.nwfsc.edu/strategic-plan/

NORTHWEST FLORIDA STATE COLLEGE RADIOGRAPHY PROGRAM MISSION

The mission of the radiography program is to prepare students to become competent, registry eligible, entry-level radiographers who are able to function efficiently within the healthcare community.

RADIOGRAPHY PROGRAM GOALS/STUDENT LEARNING OUTCOMES/PROGRAM OUTCOMES

The Goals of Northwest Florida State College, AS degree in Radiography include:

Goal 1: Students will be clinically competent.

Student Learning Outcomes

- 1. Students will apply positioning skills.
- 2. Students will select technical factors.
- 3. Students will utilize radiation protection.

Goal 2: Students will demonstrate communication skills.

Student Learning Outcomes

4. Students will demonstrate written and oral communication skills.

Goal 3: Students will demonstrate critical thinking skills.

Student Learning Outcomes

- 5. Students will adapt standard procedures for non-routine patients.
- 6. Students will critique images to determine diagnostic quality.

Goal 4: Students will model professionalism.

Student Learning Outcomes

- 7. Students will demonstrate work ethics.
- 8. Students will summarize the value of life-long learning.

Radiography Program Outcomes

- 1. Students will complete the program in a timely fashion.
- 2. Graduates will gain employment or enroll in further education.
- 3. Student satisfaction with their education.
- 4. Employer satisfaction of recent graduates.

Program Effectiveness: The following benchmarks are evaluated for improvement annually:

- 1. 60% Program completion rate.
- 2. 75% Passing the ARRT on the first attempt.
- 3. 75% Have employment in the field within the 12 months of program completion.
- 4. 75% Graduate and Employer surveys rated as satisfactory.

https://www.nwfsc.edu/wp-content/uploads/2018/01/PROGRAMMATIC-EFFECTIVENESS-Data-2013-2017.pdf

STUDENT LEARNING OUTCOME ASSESSMENT TOOLS/SCHEDULE 2017-2020

SLO	SLO Benchmark	Course Assessed (RTE)	SLO ASSESSMENT	Program Grading Rubric		
GOAL 1: STUDENTS WILL BE CLINICALLY COMPETENT						
1. Students will apply	1.1	1513C	The student will correctly identify and document patient position for a spinal radiographic exam.	Final Exam		
positioning skills	1.2	1513C	The student will answer questions about lower extremity positioning.	Bontrager WB		
2. Student will select technical factors	2.1	2844L	The student will correctly answer one embedded test question during the midterm image and procedure evaluation.	Midterm I&P		
lactors	2.2	1418	The student will correctly answer questions about skin entrance dose in relation to the inverse square law.	Final Exam		
3. Student will utilize radiation	3.1	2385	The student will correctly answer questions about SI units of measurement.	Final Exam		
protection	3.2	2854L	The student will exercise ALARA principles throughout exam.	Terminal CPE -Fluoro		
GOAL 2: S	ſUDEN	TS WILL D	DEMONSTRATE COMMUNICATION	SKILLS		
4. Student will demonstrate	4.1	2854L	The student will demonstrate written and oral communication skills.	Terminal CPE Trauma: Non-Shoulder		
written and oral communication skills.	4.2	2782	The student will demonstrate the ability to record and document key pathological information.	Assigned Grading Rubric		
GOAL 3: ST	UDENI	TS WILL DI	EMONSTRATE CRITICAL THINKIN	G SKILLS		
5. Students will adapt	5.1	2854L	The student will adapt standard procedures for non-routine exam.	Terminal CPE CTL Hip		
standard procedures for non- routine patients.	5.2	2523C	The student will correctly answer questions about pediatric imaging.	Final Exam		
6. Students will critique	6.1	1503C	The student will correctly identify and critique images to determine diagnostic quality.	Final Exam		
images to determine diagnostic quality	6.2	1804L	The student will correctly identify and critique images to determine diagnostic quality.	Final Exam		
G	OAL 4: S	TUDENTS	S WILL MODEL PROFESSIONALISM			
7. Students will demonstrate	7.1	2854L	The student will demonstrate soft-skills required of an entry-level technologist.	Student Performance Evaluation -FINAL Eval		
work ethics.	7.2	1000	The student will identify appropriate soft-skills necessary as required of a radiography student.	Final Exam		
8. Students will summarize	8.1	2061	The student will submit an essay describing the importance of life-long learning as it relates to imaging technology.	Essay		
the value of life-long learning.	8.2	1000	The student will summarize the professional responsibilities necessary required of a radiologic technologist.	Observation Essay		

PROGRAM ADMISSIONS PROCESS AND REQUIREMENTS

The Radiography Program is based on selected admission. Applications are accepted once a year. Please see radiography website for additional information.

https://www.nwfsc.edu/academics/degrees-offered/radiography/

TRANSFER ADMISSIONS PROCESS AND REQUIREMENTS

The Radiography Program will accept student transfers. Transfer ability relies on space available within the program cohort as well as curriculum evaluation of the program the student is currently enrolled in. Please contact the Radiography Program for additional information and a transfer candidate checklist. (850)-729-6444.

READMISSION PROCESS

Students considered to be in Good Standing may seek readmission within one year of initial dis-enrollment from the NWF Radiography Program. Students may only seek readmission once. "Good Standing" is defined as students who have not been dismissed for behavioral issues or have received any Code of Conduct Violations. Additionally, GPA requirement of 2.5 minimum is still in effect. Students are required to pass a didactic and practical examination that is reflective of the material satisfactorily met prior to initial dismissal from the Radiography Program. Please contact the Radiography Program for additional information. (850)-729-6444.

PROGRAM ADVISORY BOARD

The Radiography Program's Advisory Committee functions in accordance with institutional guidelines and supports the missions of the institution and program. The committee is representative of clinical education agencies, academic interests, institutional representatives, radiography students, and/or communities of interest. The committee shall meet at least twice per year. The Advisory Committee's responsibilities include program planning, and evaluation. The committee acts as an information resource. Specifically, the committee periodically reviews the curriculum ensuring that new techniques and procedures are reflected, revisits the program goals and outcomes, assists in exit and post-graduate evaluations of student capabilities, serves in a public relations capacity with the medical and allied health communities, and assists in the placement of graduates.

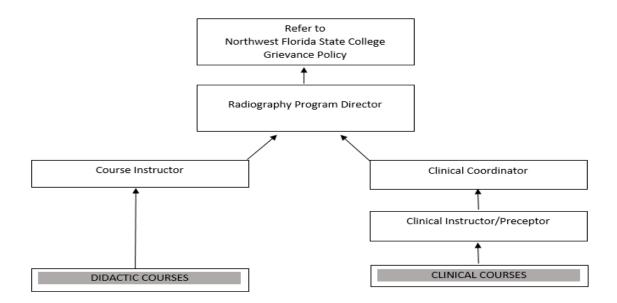
ADVISORY COMMITTEE BOARD MEMBERS 2018-2019				
Board Member	Board Member Hospital Affiliation			
BOARD CHAIR: Arthur Schnitzer Radiology Director	Sacred Heart Hospital of the Emerald Coast	aschnitzer@shhpens.org		
BOARD ASSISTANT CHAIR: Sabrina Hensley, ARRT RT(R) Assistant Director	Twin Cities Hospital	Sabrina.hensley@hcahealthcare.com		
Jeff Amans, <i>ARRT RT(R)(MR)</i> <i>Radiology Director</i>	Fort Walton Beach Medical Center	Jeffrey.amans@hcahealthcare.com		
Rebecca Arnett , ARRT RT(R)(CT) Staff Technologist, Preceptor	North Okaloosa Medical Center	Rebecca_arnett@chs.net		
Tammy Clark, ARRT RT(R) Diagnostic Imaging Director	North Okaloosa Medical Center	Tammy_clark@chs.net		
Richard Dunham, ARRT RT(R)(MR) Radiology Director	Twin Cities Hospital	Richard.dunham@hcahealthcare.com		
Melissa Ewing, ARRT RT(R) Lead Technologist, Preceptor	Fort Walton Beach Medical Center	Melissa.ewing@hcahealthcare.com		
Alan Geisman CEO	White Wilson Medical Center	ageisman@white-wilson.com		
Robin Grant, <i>MSN</i> <i>Cardiovascular Services Director</i>	Fort Walton Beach Medical Center	Robin.Grant@hcahealthcare.com		
Rebecca Halsema , <i>ARRT RT(R)(BD)</i> <i>Staff Technologist, Preceptor</i>	Fort Walton Beach Medical Center	Rebecca.halsema@hcahealthcare.com		
Sharon Harper Radiography Supervisor	White Wilson Medical Center	sharper@white-wilson.com		
Ashley Hoard, ARRT RT(R) Staff Technologist	Fort Walton Beach Medical Center	Ashley.hoard@hcahealthcare.com		

North Okaloosa Medical Center	Amanda_holland@chs.net	
Sacred Heart Hospital of the Emerald Coast	Brandie.king@shhpens.org	
Fort Walton Beach Medical Center	Emily.little@hcahealthcare.com	
Fort Walton Beach Medical Center	Joanne.lovering@hcahealthcare.com	
Fort Walton Beach Medical Center	Christin.martin@hcahealthcare.com	
HealthMark Regional Medical Center	Amills_healthmark@yahoo.com	
Fort Walton Beach Medical Center	Mitchell.mongell@hcahealthcare.com	
Orthopaedic Associates	ksingletary@orthoassociates.net	
Twin Cities Hospital	Dee.west@hcahealthcare.com	
	comptond@nwfsc.edu	
	gargera@nwfsc.edu	
Narthurset Flarida State Callage	hummelu@nwfsc.edu	
100 College Blvd	stephensj@nwfsc.edu	
- INICEVIIIC, FL. 323/8	mcnabbk@nwfsc.edu	
	spearsb1@nwfsc.edu	
	stewartg@nwfsc.edu	
	Sacred Heart Hospital of the Emerald Coast Fort Walton Beach Medical Center Fort Walton Beach Medical Center Fort Walton Beach Medical Center HealthMark Regional Medical Center Fort Walton Beach Medical Center Orthopaedic Associates Twin Cities Hospital Northwest Florida State College	

Radiography Program Contact List				
NAME PHONE EMAIL		COMMENTS		
Grace Stewart MLS ARRT RT(R)(CT)	850-729-6462 850-217-6319(c)	stewartg@nwfsc.edu	ProgramDirector	
Ursula Hummel BS, ARRT RT(R)(CT)	850-729-6457 850-612-4683(c)	hummelu@nwfsc.edu	Clinical Coordinator	
CarrieGriffith	850-729-6444	griffitc@nwfsc.edu	Health Sciences Admin Assistant	
NORT	HWEST FLORIDA STAT	E COLLEGE CLINICAL INSTRUCTORS – EMPL	OYED BY NWFSC	
Danette Compton, ARRT RT(R)	850-826-2990	comptond@nwfsc.edu		
Haley Garger, ARRT RT(R)	850-729-9560	gargera@nwfsc.edu	All Clinical Instructors employed by NWFSC have the ability to rotate through each clinical site.	
Krista McNabb, ARRT RT(R)(CT)	850-685-5302	mcnabbk@nwfsc.edu		
Jared Stephens, ARRT RT(R)	850-259-8148	stephensj@nwfsc.edu		
TBD				
CLINIC SITE PRECEPTORS – EMPLOYED BY FACILITY				
Becky Arnett	850-689-8140	Rebecca_arnett@chs.net	NOMC	

SarahBarclay	850-863-8110	sharclay@	white-wilson.com		WW	
Ashleigh Budnick	850-863-2153	abudnick@orthoassociates.net			OA – Fort Walton	
Lilly Cheney	850-863-2153	L.cheney@orthoassociates.net			OA - Niceville	
Patti Davis	850-863-8110	pdavis@white-wilson.com			WW	
RichardDunham	850-678-4131		inham@hcahealthcar	e.com	ТСН	
MelissaEwing	850-865-7368		ring@hcahealthcare.c		FWBMC	
Tami Fowler	850-689-8140		owler@chs.net		NOMC	
MikeHepner	850-837-9194		epner@hcahealthcare	.com	DER	
Sabrina Hensley	850-729-9560		nsley@hcahealthcare		ТСН	
EmilyLittle	850-461-9276		e@hcahealthcare.com		FWBMC	
Brandi King	850-278-3550		g@ascension.org		SHHEC	
JoanneLovering	850-862-1111		vering@hcahealthcare	e.com	FWBMC	
Kristen Singletary	850-837-3926		@orthoassociates.ne		OA – Destin	
AmandaTurner	850-951-4500		@yahoo.com		HRM	
		-	ICSITES			
Facili	ty	Pho	one Number		Address	
Destin Emergency Room		850-837-9194	L		questra Dr FL. 32541	
FORT WALTON BEACH ME		850-862-1111			ar Walt Dr	
FORT WALTON BEACH WIE	DICAL CENTER	850-865-7368	3	Fort Wa	alton Beach, FL. 32547	
HealthMark Regional Med	ical Center	850-951-4500			3 US-331 Iniak Springs, FL 32435	
NORTH OKALOOSA MEDI	NORTH OKALOOSA MEDICAL CENTER		850-689-8140		151 Redstone Ave NW Crestview, FL. 32539	
North Okaloosa Medical Center - MOB					550 W Redstone Ave, Ste 100 Crestview, FL 32539	
North Okaloosa Surgery Co	enter	850-683-1555 400		400 W I	00 W Redstone Ave Crestview, FL 32539	
Orthopaedic Associates - Destin		850-837-3926 Ask for X-Ray	5	36474C 32541	Emerald Coast Parkway, Ste 3101 Destin, FL.	
Orthopaedic Associates –	Fort Walton	850-863-7153			ar Walt Dr alton Beach, FL 32547	
SACRED HEART HOSPITAL	OF THE EMERALD	850-278-3550		7800 US Mirama	S-98 ar Beach, FL. 32550	
Sacred Heart Medical Gro					75 Emerald Coast Pkwy. West - Unit 1 amar Beach, FL 32550	
(not currently an active cl	nical site)				·	
TWIN CITIES HOSPITAL		850-779-9560			00 Hwy 85 N eville, FL. 32578	
WHITE WILSON MEDICAL	CENTER – MAIN CLINIC	850-863-8110/8190			1005 Mar Walt Dr Fort Walton Beach, Fl. 32547	
White Wilson Medical Cer	oter - Orthonedics	850-863-8235		1110 Hospital Rd		
White Wilson Medical Center - Orthopedics		Ask for X-Ray		Fort Wa	alton Beach, Fl. 32547	
White Wilson Medical Center – Pain Management		850-863-8182		999 Mar Walt Dr Fort Walton Beach, Fl. 32547		
Management		Ask for X-Ray		r or t vvaltur deatil, Fl. 32347		
ΔΤΗΕΟ DEDTIN	ΙΕΝΤ CONTACT ΙΝΕΟΙ	RMATION	AREA CODE (950) I	INI ECC	OTHERWISE SPECIFIED)	
Administrative Service		29-5364	Financial Aid	JILESS	729-5370	
Academic Success Cen		9-5389		Ilment Services 729-5		
0		29-5384 Student Job Cente				
Displaced Homemaker	29-5291 Student Services		729-4922			

NWFSC RADIOGRAPHY PROGRAM ORGANIZATIONAL CHART



NWFSC ACADEMIC AFFAIRS ORGANIZATIONAL CHART



GRIEVANCE PROCESS

Student grievances fall into two categories: academic and all other. While the grievance process is similar for both, different college offices are responsible for each category. NWF State College prohibits any form of retaliation against any student filing a grievance, academic or non-academic. NWFSC uses the Maxient platform to file grievances. **Please refer to current NWFSC Student Handbook for additional information concerning due process, and the specific steps for formal grievance procedures.**

http://catalog.nwfsc.edu/content.php?catoid=17&navoid=3925#Grievance_Procedures

Please realize the final decision of the COLLEGE grievance procedure is given by the Vice President of Teaching and Learning (or designee). Refer to Grievance Procedures for more information.

Radiography Student Complaint

Please see Radiography Organizational/Grievance chart. NWFSC is committed to providing a quality educational experience for all students. The objective of the Radiography Student Complaint Policy and Procedure is to ensure that the concerns and complaints of students are addressed fairly and are resolved promptly. Complaints related to this policy are student complaints apart from those requiring invoking the grievance process above (i.e. room cleanliness, room temperature, room, faculty issues). It is preferred that a student start at the lowest organizational level possible to identify a problem or area of concern. The student may raise the concerns to a higher level of the organizational chart if the student feels they did not receive due diligence or choose to bypass protocol. By maintaining the "chain of command" the complaint has given others a chance to evaluate and, if necessary, implement changes. Occasionally, it may be necessary to bypass someone in the direct chain of command - the student would proceed to the next level on the organizational chart.

For example:

A student feels that a clinical technologist is being too hard on them. The student does not want to speak with the technologist directly. The student should speak with the clinical instructor/preceptor about the matter.

A week goes by, and the student is feeling increasingly anxious with the technologist. The student should speak with the clinical coordinator.

The next week, the technologist seeks the student out for exams, and the student does not feel any animosity from the technologist.

In the above example, the student does not want to speak with the technologist directly, so the student goes to the next highest level in the radiography organizational chart. After a week, the student feels like there has been little or no change, so the student elevates the complaint to the next level.

The radiography student conference form is located on Trajecsys. After completion, the student is required to email the form to the Program Director and/or Clinical Coordinator. The student also has the ability to speak directly with the clinical coordinator and program director about any concerns or complaints. Please note that the program director and clinical coordinator may have an obligation to advance the student complaint to the grievance process.

If students are not satisfied with programmatic responses to complaints, or the complaint is with the director, the student may bypass the Radiography Department reporting process and continue to the formal grievance process listed.

STUDENTS RIGHTS/RESPONSIBILITIES

Links to NWFSC Student Services Information, College Catalog and Student's rights and responsibilities.

http://www.nwfsc.edu/ https://www.nwfsc.edu/students/student-life/ http://catalog.nwfsc.edu/ http://catalog.nwfsc.edu/content.php?catoid=17&navoid=3925

DISABILITY SUPPORT SERVICES

Northwest Florida State College is committed to providing equal access to and equal opportunities for education to all students as guided by the Americans with Disabilities Act and other disability-related laws.

If you are a student with a documented disability that is limiting your academic access, this website will provide you with information about accommodations and support services coordinated through Disability Support Services (DSS). The friendly staff of DSS looks forward to meeting with you to learn more about your goals while attending NWF State College and more about your needs while on campus.

To make an appointment to learn more about our services, contact us at: https://www.nwfsc.edu/students/disability-support-services/

CELL PHONES & OTHER COMMUNICATION DEVICES

Cell phones and other such electronic devices must be turned off during class and lab times. Communications by electronic devices, including but not limited to instant messaging, text messaging, and telephone calls, during class is prohibited unless expressly designated as part of the learning activities. In certain situations (e.g. during exams, etc.) students may be required to temporarily deposit cell phones and other electronic communication devices with the instructor or lab supervisor for the duration of specific class activities. Where

emergency or employment situations require access to electronic communication services, arrangements may be made in advance with the instructor. Cell phones are not allowed in the testing center at the Niceville Campus or in any designated testing areas at other NWFSC locations. CELL PHONES OR OTHER COMMUNICATION DEVICES ARE STRICTLY PROHIBITED DURING DIDACTIC AND CLINICAL COURSES. NO EXCEPTIONS.

COLLEGE AND STUDENT HANDBOOK*

Northwest Florida State College serves all eligible persons without regard to age, color, ethnicity, disability, marital status, national origin, race, pregnancy, religion, genetic information or gender. By applying for admission to NWF State College, the student agrees upon enrollment to abide by college policies and regulations published in its policy statements, current catalog, official manuals, and publications. Students are expected to be committed to the common good of the college and to comply with local, state and federal law. The college environment is an open intellectual forum where varying opinions may be freely expressed and fairly debated. Each member of the college is expected to participate seriously and purposefully in college life.

While the freedom to express ideas and beliefs will be respected, conduct and behavior that result in the defacement of property, intimidation of others, or the disruption of any college activity will not be tolerated or permitted and will be subject to disciplinary action. Instructors explain classroom requirements, and students are expected to assume full responsibility for their own actions.

*Radiography Students have additional behavioral requirements due to the nature of the medical fields. See clinical portion in this handbook as well as syllabi.

STATE AND NATIONAL, CLINICAL, AND COLLEGE GUIDELINES

NOTE: Students are required to submit to a background screening, drug screen, health assessment, immunizations and specific training as a component of the enrollment procedure – please refer to clinical requirements within this handbook.

Background Checks

Due to the state and national regulations for licensing, exam applicants who apply for boards must be aware of the following regulations:

Pleading no contest or guilty in a conviction of a felony or misdemeanor involving moral turpitude may cause the graduate to forfeit their eligibility to sit for the national and state boards for certification. Please contact the American Registry of Radiologic Technologists at (651) 687-0048 and https://www.arrt.org/docs/default-source/ethics/ethics-review-preapplication.pdf?sfvrsn=22 and the Office of Radiation Control at 850-245-4910 Tallahassee, Florida if there are any questions. http://www.floridahealth.gov/environmental-health/radiation-control/radtech/index.html

The American Registry of Radiologic Technologists requires that candidates for the registry examination be of good moral character. Generally, the conviction of either (1) a felony, or (2) any offense, misdemeanor, or felony indicates a lack of moral character for registry purposes. Those who have been convicted of a crime may be eligible for registration, if they have served their entire sentence, including parole, and have had their civil rights restored.

Note: Affiliated clinical agencies may have a policy that will not allow students convicted of a felony or certain misdemeanors to perform clinical duties at their facility. If a student is not eligible to rotate through a facility, their clinical experience may not allow completion of the program. Additionally, if student has been cleared by a clinical site to perform rotations, but the American Registry of Radiologic Technologists (ARRT) does not approve the eligibility of the student, the student will be ineligible to sit for the national certification exam. The reverse may also hold true: A clinical facility may clear a student to rotate through their facility; however; the ARRT may deny eligibility to sit for the exam.

Legal Responsibilities

Each student has been assessed a fee for malpractice and accident insurance during registration. All students should have insurance to cover personal illness or injury while in the program.

Essential Functions and Performance Standards for the Radiography course of study *

ISSUE	STANDARD	EXAMPLES in HEALTHCARE FACILITIES
COMMUNICATION	Communication abilities sufficient for interaction with others in verbal, non-verbal and/or written form.	Follow verbal and/or written instructions.Communicate with others.Document patient responses to care.Consult with other healthcare providers in a professional, timely manner.
MOBILITY	Physical abilities, including strength and stamina, sufficient to move from room to room and walk in hallways, and maneuver in small places.	 Ability to walk to and from departments to patient rooms. Assist in patient transport. Perform patient care for 8-12 hours; stand for prolonged periods of time. Push/pull equipment requiring force on linoleum &/or carpeted floors. Stoop, bend, squat, reach overhead while maintaining balance. Safely evacuate patients as needed in emergency situations.
MOTOR SKILLS	Gross and fine motor abilities sufficient to provide safe and effective health care.	 -Perform vital signs (manually and using automatic devices). -Perform physical assessment, safely manipulate equipment. -Pick up, grasp and manipulate small objects with control. -Perform electronic documentation and keyboarding.
PHYSICAL STRENGTH AND STAMINA	Ability to lift, carry, push or pull up to 50 pounds occasionally, 20 pounds frequently, and 10 pounds constantly.	-Lift, turn, transfer and move patients confined to bed, wheelchair or gurneys. -Assist with lifting, holding patients safely from the floor or other surfaces. -Stoop, kneel, crouch, climb, balance, stand, and walk.
HEARING	Auditory ability sufficient to monitor and assess health needs.	 -Hear blood pressure, breath sounds, heart sounds, bowel sounds. -Hear alarms, call bells and telephones. -Hear conversation with/between patients, family physicians and staff. -Hear and correctly interpret verbal communication from others. -Distinguish sounds with background noise.
VISUAL	Visual ability sufficient for observation and assessment necessary in health care.	 -Read patient charts, flow sheets, monitors. -Draw up and administer medications; read small print on meds and syringes. -Assess patient skin color/changes. -Observe subtle changes in patients' conditions.
TACTILE	Tactile ability sufficient for physical assessment and to provide health care intervention.	-Perform assessment by palpation. -Start IVs, perform sterile and non-sterile procedures. -Insert urinary catheters.
CRITICAL, LOGICAL AND ANALYTICAL THINKING	Critical thinking sufficient for clinical judgment.	-Interpret assessment date and respond with appropriate interventions. -Work alone and to make independent decisions that meet the standard of care. -Identify and prevent potential medication errors.
COMPUTER LITERACY	Ability to use computer technologies including accessing, retrieving, and communicating information.	-Email, WORD, PowerPoint, Internet searches. -Access library database. -Using radiographic digital image management systems.
INTERPERSONAL	Interpersonal abilities sufficient to interact with individuals, families, and groups from a variety of social, emotional, cultural and intellectual backgrounds.	-Emotionally stable in order to: Perceive and effectively manage stressors in the work environment. Work with families stressed by the condition of a loved one. Work with other healthcare providers in stressful situations.

*Students pursuing the Radiography program should be able to perform those functions essential to the successful completion of the curriculum. These performance standards and activities are based upon the typical tasks performed by Radiographers. Any student who is no longer able to meet the required functions will not be allowed to continue in the clinical rotation until they are cleared by an appropriate physician. This may delay progress in the program.

PROGRAM OF STUDY

Radiography Course Plan (Total 57 Core Credits, 77 total Credits)

Please note that all RTE courses must be taken in order listed. General education courses may be completed in different sequence than listed, HOWEVER, some of the general education courses ARE a prerequisite to an RTE course. Regardless, all courses must be completed for degree to be awarded and to be eligible to sit for the national registry. Please see below:

http://catalog.nwfsc.edu/preview_program.php?catoid=17&poid=5083&hl=radiography&returnto=search

	SUMMER 1	FALL 1	SPRING 1	SUMMER 2	FALL 2	SPRING 2
	INTRO STUDENTS [#]		1 ^{s™} YEAR STUDENTS	5	2 ND Y STUD	
RTE Courses	RTE 1000-2 cr	RTE 1111 – 2cr RTE 1418 – 3cr RTE 1503C – 4cr RTE 1804L – 3cr	RTE 1457C – 4cr RTE 1513C – 4cr RTE 1814L – 3cr	RTE 1824L – 4cr RTE 2571 – 1cr RTE 2523C – 3cr	RTE 2385 – 3cr RTE 2473 – 2cr RTE 2533C – 2cr RTE 2844L – 5cr	RTE 2061 – 4cr RTE 2782 – 3cr RTE 2854L – 5cr
General Education Courses**	BSC 1085C -4cr* ENC 1101 – 3cr MAC 1105 - 3cr*	BSC 1086 – 4cr*	DEP 2004 – 3cr	Humanities –3cr		
Semester Totals	12 credits	16 Credits	14 Credits	11 Credits	12 Credits	12 Credits
	Observation	DIRECT SUPERVISION FOR CLINICAL ROTATIONS			INDIRECT SU FOR CLINICAI	

(*) Courses designated as pre-requisites to subsequent RTE courses.

(**) Note: While all designated general education coursework is required, the gen ed coursework sequence is only recommended (unless otherwise designated as a prerequisite, see above*). Attempting coursework out of sequence may impact full-time status and potentially financial aid eligibility

(*) Note: Intro Students have been matriculated into a designated cohort and are eligible for financial aid. This is a programmatic delineation to separate cohorts during the summer terms.

APPROXIMATE COSTS

Please see *PROGRAM COSTS* on the department web page at: https://www.nwfsc.edu/wp-content/uploads/2018/01/Program-Costs.pdf

PURCHASES

Uniforms, nametags, radiographic markers and books may be purchased directly from the NWFSC College Bookstore located in the Building 410 on the Niceville Campus. Actual prices will be quoted by the NWFSC College Bookstore. http://nwfsc.bncollege.com/webapp/wcs/stores/servlet/BNCBHomePage?storeld=65213&catalogId=10001&langId=-1

ENERGIZED LAB ON CAMPUS

An ARRT (R) registered faculty member must always be available during the use of the energized laboratory on campus. Students must notify faculty prior to entering laboratory.

- 1. NO FOOD OR DRINK PERMITTED IN THE LABORATORY!
- 2. Students must wear program uniforms, dosimeters and appropriate footwear in the laboratory at all times. NO EXCEPTIONS.
- 3. Students **may not** radiograph each other or any living thing. Students may simulate an examination on another student as long as an exposure is not made. Phantoms and positioning devices are available for laboratory experiments.
- 4. Student must sign in on the laboratory log sheet each time they utilize the laboratory, regardless if exposures are made.
- 5. All doors must be shut and the X-ray indicator door light illuminated when making exposures in the energized lab.
- 6. Student must be behind lead wall during any exposure.
- 7. Any individual experiment or project must be reviewed and authorized by a faculty member.
- 8. Any questionable practice or equipment malfunction must be reported to the faculty member immediately.
- 9. Family members and friends are not allowed to participate in the lab activities- unless for a scheduled tour.
- 10. Maintain ALARA principles while in the energized lab.
- $11. \ \mbox{Handle phantoms}$ and all equipment with extreme care.

Failure to follow lab rules may result in critical incident.

EMERGENCY CLOSING

- 1. If NWFSC has cancelled classes, the student is **not** to attend clinical education or on-campus classes. Program course material will be covered at a later date.
- 2. If classes have returned to their regular schedule and the student believes he/she cannot make it to the clinical site due to road conditions, it will be treated as an absence.

Please visit the campus safety page at https://www.nwfsc.edu/students/campus-services/safety/

STUDENT FACULTY COMMUNICATION



NORTHWEST FLORIDA STATE COLLEGE



All students are expected to maintain current and up-to-date communication information in RAIDERNET. This includes, but is not limited to, name changes, home address, home phone number, cell phone number, alternate phone numbers, and secured NWFSC email address. Occasionally, instructors and course administrators will need to contact students about clinical assignments, classroom changes, and other pertinent information related to the program. They make communication efforts by using the information available in RAIDERNET. This information is also vital for student communication in the event of school emergencies such as inclement weather reports, campus closings, and other drills.

GRADING POLICY

Radiography Program Academic Standards

Evaluation of the student's achievement of the course objectives will be based on satisfactory completion of all required classroom activities. This is an example of how grading will be computed:

EXAMPLE:

Unit Exams 60% Comprehensive final exam 30% Competency Assignments and Lab evaluations 10%

NWFSC Radiography Program grading system is as follows:

Grade		Grade Points
А	(93-100) Excellent	4.0
В	(84-92) Good	3.0
С	(75-83) Satisfactory *	2.0
D	(65-74) Poor	1.0
F	(below 65) Failing	0.0
I	Incomplete	GPA not computed
W	Withdrew	GPA not computed

Academic Requirements

The didactic/academic portion of the program has been coordinated with the clinical experience to best facilitate the student radiographer's comprehension. The student must obtain 75% or better in each Radiography course and passing grades in General Education courses. It is the responsibility of the student to receive tutoring and/or additional instruction as needed. In order for the student to sit for the final exam, the total preceding course grade must be 75% or higher. Additionally, the FINAL exam grade must be 75% or higher to continue in the Program. If the student fails the Final, the final exam score will be reflected as the FINAL ADJUSTED GRADE for the course as a failing grade.

A grade of 75% is required for all RTE final exams – if below a 75% the final exam score is recorded as final course grade.

Must maintain a 75% or higher in course curriculum with the exception of Clinical Procedure Evaluations (CPEs) and Image and Procedure Evaluations (I&Ps) -- Must score 80% or higher- overall grade in clinic must be 75% or higher. Please see course syllabi for more detailed information regarding grading procedures. Successful completion of the program shall be dependent on documented achievement of objectives and competencies defined in each syllabus. The Radiographer must have a thorough understanding and high degree of knowledge and competence in many skills used to treat patients safely and effectively. Your grades reflect your mastery of this important material.

Because of the structure of this curriculum, students must progress through the course as prescribed. The progressive nature of the RTE courses requires that these courses will be scheduled in the student's curriculum; however, other courses may be taken prior to entering the full-time curriculum.

Incomplete

A grade of "I" (incomplete) may be given in a **didactic (classroom)** RTE course in the event that a student has not completed course requirements during the prescribed time. The student must have completed at least 70% of the coursework in order to be eligible for an incomplete. The incomplete is assigned only after the student has made arrangements with the instructor and program director for fulfilling the course requirements. All work must be completed within the first two weeks of the following semester, or the grade automatically becomes an "F" and the student's progression in the program will be jeopardized. The student must already be passing the course with a minimum grade of "C" in order to receive an incomplete.

The student should make every effort to prevent receiving an "I" grade in radiography courses. The problems associated with this are numerous and can include possible interruption of financial aid and forfeiture of his/her slot in the next class.

A grade of "I" (incomplete) WILL NOT be given for clinical RTE courses with the exception of the final clinical course RTE 2854L. If excessive absences or missing requirements, i.e., I & Ps, COMPs, DEMOs or practices cannot be made up in the allotted semester time frame, a failing grade will be earned.

Advising

- Academic advising is an educational process that facilitates students' understanding of the meaning and purpose of higher education. It fosters intellectual and personal development toward academic success and lifelong learning (NACADA, 2004).
- Northwest Florida State College has Academic Advisors at each of our locations. Each advisor is equipped to assist
 students with their long term educational goals. Academic Advising is a collaborative relationship between a highly
 trained higher education professional and students to assist in developing the knowledge and understanding of the
 processes and procedures to obtain a higher education certificate or degree. Your academic goals should align with your
 personal interests, values, and abilities.
- Upon admission to the college, all new degree seeking students are required to speak with an advisor to become acclimated with resources, understand entrance procedures such as placement testing, and determine an academic path.
- Academic Advisors are available to answer any questions, assist in registration, and complete many administrative tasks. Although walk-ins are permitted at several locations, appointments should be made to receive prompt service when desiring to speak with an advisor. Advising may be reached at (850) 729-5234 or at http://www.nwfsc.edu/Students/Advising/

PROGRAM EXPECTATION POLICIES

Professional Behavior

As a student in the radiography program, there are professional behavior expectations that must be met. If a student should fail to meet expectations in any area, they may face disciplinary measures to include withdrawal from program. The following is a general list of expectations of the radiography students, it is not all-inclusive. Students are evaluated on their professionalism throughout the program. Please refer to semester syllabi for additional information.

Demonstrate dependability and punctuality:

- Attend all classes, labs, and clinical assignments.
- Arrive for class, lab, and clinical with ample time to be prepared to participate at the designated starting time.
- Leave class, lab and clinical at stated time or when dismissed.
- Contact instructor by phone prior to absence from class or clinical.
- Complete and turn in assignments on time.
- Accept responsibility for actions and outcomes.
- Take full advantage of time available in labs and clinic by staying on task and involved.
- Use time effectively.
- Students are required to take a lunch at the time determined by their clinical instructor.

Work effectively and respectfully in the clinical setting:

- Stay in assigned areas unless permission granted by clinical instructor.
- Accept assignments from clinical instructor.
- Attend to the comfort, safety and modesty of all patients.
- Continually maintain patient confidentiality.
- Demonstrate a positive attitude toward feedback.
- Develop a plan of action in response to feedback.
- Critique own performance with the standards set by the program.
- Maintain professional demeanor at all times.

Work effectively and respectfully with peers and instructors demonstrating mature communication skills:

- Avoid interrupting others.
- Respond during interactions using appropriate verbal and nonverbal style.
- Communicate in respectful manner.
- Respect personal differences of others.
- Use correct grammar and expression in verbal communication.
- Avoid use of offensive statements.
- Write legibly and complete assignments with acceptable quality.
- Listen actively.
- Aware of limitation of knowledge on subject matter.

Assume responsibility for personal and professional growth and learning:

- Recognize problem or need for remediation.
- Assume responsibility for own actions.
- Demonstrate a positive attitude toward feedback.
- Communicate with the individual giving feedback.

ATTENDANCE POLICY – CLASSROOM*

Regular and prompt attendance in all classes is expected. It is the student's responsibility to notify the instructor and arrange to complete any missed work. (Make-up work is offered solely at the discretion of the instructor.) Excessive absences, as defined in the course syllabus, will be reported to the Office of Financial Aid. Federal regulations require that students receiving Title IV aid must attend classes and have verified attendance in order to receive financial aid funds. This general policy applies to the student absent from class traveling as a member of a college group, or club or for personal reasons.

Sample Classroom Attendance Policy

	Days of Allowed Absences without penalty PER SEMESTER	DAYS MISSED for initial Grade deductions:	DAYS MISSED for maximum grade of 75%	DAYS MISSED for dismissal from the program.	
Semester	If you are one (1) minute tardy, you have effectively missed that day of class	5% value deduction from overall grade applied at end of semester (after final).	Student will receive no higher than a 75% as the final adjusted grade due to absences.	Student will be dismissed from the program for excessive absenteeism.	
1 st Year	2	3	Д	5	
Students	2	,	Т	3	
2 nd Year	2	Λ	F	G	
Students	3	4	5	0	

ACADEMIC RESOURCES

Supplemental study materials in various forms are available to the radiography students. The student should make arrangements with the radiography faculty to use materials in the radiography lab and classroom. Tutorial services are also available to the radiography student. Please see Faculty, or visit Academic support: https://www.nwfsc.edu/students/campus-services/free-tutoring/

- 1. **Radiography Tutoring Services:** The radiography program has a specified tutor available for extra assistance. Please contact Ms. Hummel for further details.
- 2. The Academic Success Center (ASC) is located in the Activities Center on the Niceville Campus. The ASC provides free learning support services such as tutoring, ESOL, and writing assistance for all NWFSC students. Individual and group tutoring is available in a wide range of subjects on a walk-in-basis and by appointment. For more information, call the Academic Success Center at (850) 729-5389 or visit our website: https://www.nwfsc.edu/students/campus-services/ free-tutoring/
- 3. **Reading to Learn (R2L)** is a project of Northwest Florida State College designed to support students' learning through direct instruction of reading strategies. Students may access R2L at our website: https://www.nwfsc.edu/students/reading-to-learn/.
- 4. **Math Labs** are located in the Math Building L, Room L-131, on the Niceville Campus and in Building 7, Room 702 on the Fort Walton Beach Campus and Room 131 at the Crestview Center. The math labs are open to all students and provide free walk-in tutoring for all mathematics courses. For lab hours, students may call the Math Department at (850) 729-5377 or visit our website: https://www.nwfsc.edu/students/campus-services/free-tutoring/.
- 5. **Smarthinking** is an online, real-time tutoring offered free to students, who may access this service via RaiderNet. https://www.nwfsc.edu/students/campus-services/free-tutoring/

Faculty Offices

Office hours in which faculty are available to students are established each semester due to curriculum scheduling. It is the responsibility of faculty to notify students of individual office hours.

Students are not permitted into the radiography offices unless there is a faculty member present.

CLINICAL REQUIREMENTS

2018 - 2019



CASTLEBRANCH

CastleBranch (also referred to as *CertifiedBackground or CertifiedProfile*) is a secure third-party organization that provides independent background checks, drug testing, immunization record analysis and medical document management. Students are required to meet specific health and security standards prior to rotating through designated clinical sites affiliated with the Northwest Florida State College Radiography Program. Students are financially responsible for all drug tests, background checks, employment verification etc. associated with CastleBranch.

To Initiate a Profile:

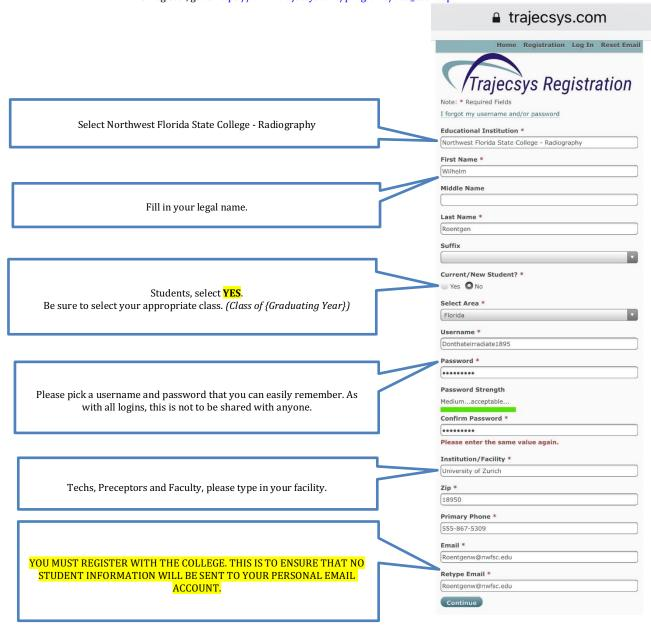
- 1. Go to https://portal.castlebranch.com/nm52
- 2. Select PLACE ORDER. Under Please Select, select Radiography:
 - a. NM35: Background Check & Compliance Tracker & Drug Test (Required for all Students) \approx \$115.00
 - b. NM35ver: Employment Verification* \approx \$5.00
 - c. NM35dt: Drug Test (Random drug testing, dilute negatives, and/or institutional requirements) \approx \$30.00
- 3. During Order placement, you will be asked for personal identifying information needed for security or compliance purposes. Supplying accurate and comprehensive information is important to the speed in which our order is completed.
- 4. The email address you use when placing your order will become your username and will be the primary form of communication for alerts and messages. Payment methods include: MasterCard, Visa, debit card, electronic check, money order and installment payment.
- 5. You can respond to any active alerts or TO-DO List items now or return later by logging into your Profile. You will receive alerts if information is needed to process your order and as requirements approach their due dates. Access your Profile anytime to view order status and completed results. Authorized users at NWFSC and Clinical Sites will have access to view your requirements and compliance status from a separate Portal. All FERPA and HIPAA standards will be upheld.
- 6. If you have any questions regarding the use of CastleBranch, i.e. uploading documentation or checking your status, Contact the Service Desk directly at 888-914-7279 Monday-Friday 0800-2000 HRS and Sunday 1000-1830 HRS, or by email @ cpservicedesk@certifiedprofile.com
- 7. It is the responsibility of the student to ensure that records are updated throughout the entire program in order to comply with clinical health regulations. This includes, but is not limited to, annual influenza vaccinations, ppd tests, multi-series vaccinations and/or pertinent medical documents. Immediate removal from a facility will result if pending documentation is delinquent.

* Note: Additional fees apply for employment verification for persons 21 or older.



www.trajecsys.com • Phone: 800.741.7964

Trajecsys is an online program NWFSC Radiography now uses for student Time Records, Scheduling, Competency Procedure Evaluations, Technologist Evaluations and more. Each student, technologist and faculty member must register in order to complete evaluations. To Register, go to https://www.trajecsys.com/programs/add_user.aspx



Registration through Trajecsys is required starting FALL SEMESTER for RTE 1804L Radiography Clinical Ed Trajecsys is paid for by a one-time fee in the first fall semester.

CLINICAL EDUCATION

The major purpose of a program in Radiography is to enable the student to develop skills that will allow him/her to successfully perform the duties of an entry-level radiographer. The preliminary step in this process is the acquisition of knowledge through classroom and laboratory learning experiences. A student must then practice and perform these skills until they are mastered.

Clinical education is a vital part of your education in the field of radiography. The majority of time spent in this program is in this area. For the student radiographer to obtain the greatest benefit in this program, it is important that he/she participate to the fullest.

The student begins with a brief orientation rotation through each area in the department to which he/she is assigned. After completing the orientation rotation, the student begins regular assignments in each area. During the latter part of the clinical education, the student may be assigned to a variety of shifts, including evenings.

At least two times each semester, the clinical instructor, clinical coordinator and/or program director will meet with each student to discuss the student's progress in clinical practice. The conference will include a discussion of evaluations and competencies completed during the interval.

Radiography students have experiences in a number of institutions. It is important that students be constantly aware, in these settings, that they represent Northwest Florida State College and the Radiographyprofession. Some clinical facilities have an employee handbook that will be made available to the students. It is to be stressed that radiography students are not eligible for any benefits due the employees of the clinical institution, but are bound by their rules and regulations, since you will be encountering patients on their premise. The radiology department has set up rules in addition to those established by the clinical institutions that you, as students, are responsible for reading, understanding and following.

CLINICAL RATIOS

A meaningful clinical education plan assures that activities are educationally valid and prevents the use of students as replacements for employees. The maximum number of students assigned to a clinical setting must be supported by sufficient human and physical resources. The number of students assigned to the clinical setting must not exceed the number of clinical staff assigned to the radiography department. The student to radiography clinical staff ratio must be 1:1. However, it is acceptable that more than one student may be temporarily assigned to one technologist during uncommonly performed procedures.

A minimum of one clinical instructor must be designated at each recognized clinical setting. The same clinical instructor may be identified at more than one site as long as a ratio of one full-time equivalent clinical instructor for every ten (10) students is maintained.

Please note that when students are given their clinical assignments and rotations, it is imperative they remain in their assigned areas. When students do not follow this directive, the balance of 1:1 ratio is disrupted. Failure to stay in assigned area may result in critical incident.

CLINICALORIENTATION

Students must complete an introductory overview of the field, as well as the necessary entry-level radiation protection and occupational safety requirements necessary prior to clinical involvement with patients. This takes

placeduring the first didactic course titled *RTE 1000 - Introduction to Radiologic Technology*. In this course, students will participate in clinical orientation sessions for each clinical facility that include, but are not limited to, facility policies and procedures, occupational hazards, emergency preparedness, medical emergencies, HIPAA, and Standard Precautions. Students will also be required to complete a minimum of 8 observation hours at a designated facility.

CLINICAL PLACEMENT

Clinical placement is non-discriminatory, determined by the Clinical Coordinator/Program Director. The coordinator assigns students according to the facility patient volume. If a student is assigned to a lower volume facility for a semester rotation, their next rotation is at a higher volume setting. Student proximity to clinical facilities is not taken into account during clinical assignments.

TRANSPORTATION

The radiography student is solely responsible for transportation to and from the College and any facility used for clinical education. Please realize that dependent on your exact residence, clinical facilities may be greater than 30 miles away. Students need to realize and plan for the travel and cost associated with transportation to and from clinical sites.

CLINICAL ROTATIONS

Students will rotate through multiple clinical settings which will provide a wide range of imaging settings (hospitals, clinics, and imaging centers) with a variety of examinations (mobile, surgical, and trauma) and patients (outpatient, inpatient, critical, pediatric, and geriatric). Rotations will be in increments of one to four weeks. All students will be provided with equitable learning opportunities with rotations of evenings, weekends, fluoroscopic, surgery, CT, and other specialized modalities during the program.

CLINICAL HOURS

The program operates on traditional program hours of Monday-Friday, 5:00 a.m. – 7:00 pm. No more than ten (10) clinical hours (not including lunch and breaks) will be scheduled in one day; with a total of didactic and clinical hours not exceeding forty (40) hours per week. Hours exceeding these limitations must be voluntary and must be approved and scheduled. Each clinical facility's hours will be outlined on the clinical rotation schedule. Weekend hours are kept to the 10-hour requirement, and night hours will end at 2300 hrs. (11:00 P.M.) and will also follow the no more than ten (10) clinical hours per assigned clinical shift. Evening and weekend rotations will not exceed 25% of the total clinical clock hours.

CLINICALCONFERENCES

As stated previously, students will have periodic clinical conferences with the Clinical Coordinator and/or Clinical Instructor every semester to discuss progress.

PROGRAM COMPETENCY SEQUENCE AND CLINICAL SCHEDULE

Clinical Competency Sequence:

Students must comply with the following sequence in the order presented below to remain within scope of practice. Students will progress within each category through the following process:

- 1. **<u>Classroom</u>**: Student must have received <u>didactic instruction</u>. *
- 2. **Laboratory**: Student must have received <u>demonstration</u> and performed a "<u>demoback</u>." Demobacks must be completed in Trajecsys by instructor. *
- 3. <u>Clinical Participation</u>: All designated <u>practices</u> must be completed and documented on Trajecsys.
- 4. **<u>Clinical Competency</u>**: (<u>CPEs</u>) may now be attempted and <u>I&Ps</u> are completed as scheduled below.

* May occur simultaneously.

Clinical Schedule:

WEEK	CLINIC I	CLINIC II	CLINIC III	CLINIC IV	CLINIC V
1	Orientation	Orientation	Orientation	Orientation	Orientation
2	Orientation	Facility Orientation DUE	Facility Orientation DUE	Facility Orientation DUE	Facility Orientation DUE
3	Facility Orientation DUE			Cat 1 CPE DUE	Cat 1 CPE DUE
4		Cat 1 CPE DUE	Cat 1 CPE DUE	Cat 13A PS/I&P DUE	
5	Cat 1 PS/I&P DUE	Cat 5 PS/I&P DUE			
6		Cat 6 PS/I&P DUE	Cat 11 PS/I&P DUE	Cat 13A PS/I&P DUE	
7	Cat 1 PS/I&P DUE				
8	Cat 2 PS/I&P DUE	Cat 7 PS/I&P DUE		Midterm I&P DUE	
9			Cat 12 PS/I&P DUE		
10	Cat 3 PS/I&P DUE	Cat 8 PS/I&P DUE		Cat 14 PS/I&P DUE	Modalities open for rest of semester if completed with ARRT requirements
11			CPE Cat 11&12 DUE (1 in category)		
12	Cat 4A PS/I&P DUE	Cat 9 PS/I&P DUE		Cat 15 PS/I&P DUE	UGI DUE
13					
14		Cat 10 PS/I&P DUE	GOAL:		15 ARRT Electives DUE
15	Cat 4B PSI&P DUE CPE Cat 1-4B DUE (1 per category)	CPE Cat 6-10 DUE (1 per category)	Mandatory: 20 Electives: 10	Final I&P DUE Cat 13-15 DUE (1 per category)	37 ARRT Mandatory DUE
16					
		Direct Supervision		Indirect S	Supervision
This ca	lendar is subject to change. St PS: Practice S	This calendar is also posted	on TRAJECSYS as "Semeste	clinic site specifying EXACT dat er CalendarPEDIA." PE: Clinical Procedure Evaluatio	

categories.	
CATEGORY 1:	CHEST

CATEGORY 1:	CHEST	CATEGORY 6:	TIBIA/FIBULA, KNEE, FEMUR	CATEGORY 12:	HEADWORK
CATEGORY 2:	ABDOMEN	CATEGORY 7:	PELVIS, HIP	CATEGORY 13A:	ESOPHAGRAM, UGI, SBS
CATEGORY 3:	FINGER, THUMB, HAND, WRIST	CATEGORY 8:	CERVICAL SPINE	CATEGORY 13B:	BARIUM ENEMA
CATEGORY 4A:	FOREARM, ELBOW, HUMERUS	CATEGORY 9:	THORACIC SPINE	CATEGORY 14:	OR/C-ARM
CATEGORY 4B:	SHOULDER, CLAVICLE, SCAPULA	CATEGORY 10:	LUMBER SPINE	CATEGORY 15:	SPECIAL PROCEDURES*
CATEGORY 5:	FOOT ANKLE, TOES, CALCANEUS	CATEGORY 11:	RIBS AND STERNUM		

*PROCEDURES VARY PER FACILITY

Classroom

Classroom instruction is provided through lectures, followed by didactic testing examination of the material covered.

Laboratory

Laboratory instruction is provided with demonstration and practice of positioning skills, followed by lab testing (demo back) while simulating the examination.

CLINICAL COMPETENCY

Clinical competency consists of initial, continued, and terminal competencies.

- **Initial Competency** (Competency Performance Evaluation-CPE): The first competency evaluation of a specific radiographic examination.
- **Continued Competency** (Competency Performance Evaluation-CPE): A competency evaluation that assesses the ongoing competence in previously completed semesters.
- **Terminal Competency** (Competency Performance Evaluation-CPE): A series of competency examinations from various categories used to demonstrate the student's overall competence. The clinical instructor, clinical coordinator, or program director will select these.

CLINICAL SUPERVISION and OBSERVATION POLICY

The clinical instructor at each facility is the primary supervisor/person responsible for students during their rotation at the clinical facility.

DIRECT SUPERVISION	INDIRECT SUPERVISION
Direct supervision assures patient safety and proper educational practices. The JRCERT defines direct supervision as student supervision by a qualified radiographer who: Reviews the procedure in relation to the student's	Indirect supervision promotes patient safety and proper educational practices. The JRCERT defines indirect supervision as that supervision provided by a qualified radiographer immediately available to assist students regardless of the level of student achievement. "Immediately available" is interpreted as the physical presence of a qualified radiographer adjacent to the room or location where a
achievement, evaluates the condition of the patient in relation to the student's knowledge, is physically present during the conduct of the procedure, and reviews and approves the procedure and/or image.	radiographic procedure is being performed. This availability applies to all areas where ionizing radiation is in use on patients. This is the supervision permitted only after the student has been deemed competent and will not occur before the 5th semester.
The NWFSC Radiography Student is under direct supervision for the first 4 program semesters of the program and/or upon the repeat of an image. All OR cases are under direct supervision.	Indirect supervision may be rescinded at any time – the student will be notified in writing and must follow the direct supervision policy until indirect supervision is reinstated. Note: a radiography student cannot graduate while under direct supervision (with exception of OR and repeats).

CLINICAL EXPECTATIONS:

Students have been demonstrated the following categories *entering* each semester.

DIRECT SUPERVISION SUMMER I: Observation Only. No patient contact. FALL I: Chest, HIPAA, Basic patient care, patient transfer, hand hygiene. SPRING I: Chest, Abdomen, Upper extremities.	INDIRECT SUPERVISION FALL II: Chest, Abdomen, Upper and Lower Extremities, Spine, Headwork, Fluoro, and special procedures. SPRING II: All categories, all exams. Students will be completing Terminal
SUMMER II: Chest, Abd, Upper/Lower Extremities, Spine, & Headwork.	Competencies and working as independently as reasonably possible.
REPEAT RADIOGRAPH POLICY	CLINICAL SIMULATION POLICY
The presence of a qualified radiographer during the repeat of an unsatisfactory image assures patient safety and proper educational practices. A qualified radiographer must be physically present (direct supervision) during the conduct of a repeat image and must approve the student's procedure prior to re- exposure, regardless of the student's competency.	A simulation may be performed when a student is deficient on the total practices/competencies required for the clinical semester. To perform a simulation, the student performs the radiographic examination on a model (fellow student or technologist) or phantom (not a patient). If the phantom is used the student may make an exposure. If a model is used a simulated exposure will be used, without actually activating the x-ray beam. The student will then evaluate an archived image(s) of that specific exam. Simulations shall meet the same clinical criteria (with the exception of exposure) as other competencies performed on real patients. The documentation procedure will follow the established protocol. This simulation competency should be replaced with a non-simulated competency when one becomes available per ARRT and program requirements.

OBSERVATION EXPECTATIONS

The NWFSC Radiography Program has implemented multiple OBSERVATION ONLY rotations throughout the program. These opportunities are set in place in order to allow students ample exposure to work processes within the radiography department and additional modalities. Students may not assist in, or perform, any aspect of patient care during observation assignments.

Observation students are allowed to do the following:

Watch procedures (with approval from patient)

Shadow a technologist

Clean and stock rooms

Observation students are NOT allowed to do the following:

Touch or transfer a patient

Operate equipment

SEMESTER	EXPECTATION
Summer 1 (RTE 1000)	Students will complete designated observation hours in order to observe work processes within the main radiography department and emergency room.
Fall 1 (RTE 1804L)	Students will complete observation hours in the operating room as scheduled during their normal clinical shift. Red bouffant caps must be worn. Red bouffant caps are to be worn by students while rotating in the OR.
Spring 1 (RTE 1814L)	Students will complete observation hours in the operating room as scheduled during their normal clinical shift. Red bouffant caps must be worn. Red bouffant caps are to be worn by students while rotating in the OR.
Spring II (RTE 2854L)	Students may select additional modalities to rotate through after completion of all radiography competencies required by the ARRT has been met within designated weeks at the end of the semester. These observation shifts are to be held during normal scheduled clinical hours.

CLINICAL APPEARANCE POLICY

Clinical Appearance

The Radiography student is not only representing Northwest Florida State College during clinical rotations but is also a guest at the affiliated clinical sites. The Radiography student also represent that clinical facility to which the student is assigned during his/her clinical hours. Therefore, it is the policy of the Radiography Program to require students to appear professional at all times during their clinical rotations.

ClinicalAttire

The purpose of a uniform is to identify members of a particular group. This is why all NWFSC Radiography students are to wear the appropriate uniform available at the bookstore. Students need to remember that they are not only representing NWFSC but also the Radiography profession.

Dress Code

A. Female Uniform

- 1. Required scrub pants selected by the program.
 - a. Ankle length
 - b. No split cuffs
 - C. Pants worn at waist level.
- 2. Required solid scrub top selected by the program with designated insignias.
- 3. If desired, scrub dress selected by the program.
 - a. minimum length bottom of dress at knee joint
 - b. maximum length 4" below knee joint
- 4. All tops and lab coats require a NWFSC Radiography Program student emblem sewn on the left sleeve; centered

and 2" down from the shoulder seam. Properly fitting lab coats can be black or white and must not extend past the wrist. The lab coat or jacket is optional.

5. <u>SOLID white or black</u> clinically appropriate shoes are required. (i.e. backless clogs, cloth shoes, or shoes with open toes are strictly prohibited. Non-cloth athletic shoes are acceptable).

- 6. Neutral or white pantyhose are to be worn with uniform dresses; socks, or either neutral or white knee-high hose may be worn with uniform pants.
- 7. Underwear will be worn and should not be visible under the uniform.
- 8. Name-tag issued by the college is worn on the left side of the uniform top above the pocket level.
- 9. Name-badge with picture ID and Clinical Emergency Badges must also be worn at collar level.
- **10.** Radiation monitoring device is worn at the collar level. (Additional student fees apply if lost.)
- 11. A plain white, long or short sleeve T-shirt is allowed to be worn under uniform top. NO WRITING ON T- SHIRTS.
- 12. Student must have lead markers and pocket notebook on their person.

B. Male Uniform

Same as above with the exception of reference made to hosiery and dresses.

C. Accessories

- 1. Hair
 - a. Must be worn **away from the face** and completely off the uniform collar.
 - b. Overall, the student's hair and hairstyle must present a professional appearance.
 - c. All hair accessories should be minimal so as to not draw attention to the hair, but to portray a professional first impression.
 - d. No ponytails.
 - e. Extreme hairstyles or coloring are unacceptable.
 - f. Review examples of professional hairstyles.

2. Facial Hair

Must be neat, trimmed, combed, and clean at all times.

3. Jewelry

Limited to the following articles:

- a. Wedding bands no thumb rings etc. (Please be advised these may need to be removed **due to patient safety**.)
- b. Watches of professional appearance.
- C. One pair of pierced earrings of neutral tones and **no larger** than ½ inch may be worn with **only one earring in each lobe.** Clear retainers may be allowed, *site permitting*.
- d. If student has body piercing, only jewelry for ear piercings, as described above, may be visible during clinical education experiences. Tongue rings, nose piercings, eyebrow piercings etc. are not permitted.
- e. Gauges- if site allows gauges, they will be solid neutral tone.

D. Cosmetics and Scents

- 1. Perfume and scented aftershave lotion are not acceptable.
- Nails must be clean and trimmed (no longer than fingertips). CDC Appropriate hand hygiene includes diligently cleaning and trimming fingernails, which may harbor dirt and germs and can contribute to the spread of some infections. Nail polish and artificial nails are prohibited.
- 3. Make-up should be kept to a minimum.
- 4. Students may be required to cover any and all tattoos per facility. At a minimum, offensive tattoos MUST be covered at Clinic.
- 5. Good hygiene is mandatory. Students presenting to clinic with offensive odors (perfumes, body odor, tobacco etc.) will incur a clinical absence when sent home.

- 1. Pen.
- 2. Right and left radiographic markers (*initial set MUST be purchased at the NWFSC Bookstore*). Markers must contain:
 - a. L/R

- b. Positioning beads
- c. Number assigned by the NWFSC Bookstore
- 3. Radiation monitoring device dosimeter (maintained by the program).
- 4. Technique/Procedure Books pocket size-OR a small note pad.
- 5. College Nametags (picture and nameplate) and Clinical Emergency Badge (if applicable).

$F. \quad \text{Articles}\, \underline{\text{NOT}}\, \text{allowed to be carried on student during clinical hours.}$

Any electronic device, including:

Cell phones or other communication devices. PERIOD-If you have them in clinic – you are dismissed for the day –no questions asked. Exception: breaks and utilizing paperless system. No social media or texting while at clinic.

$G. \hspace{0.1in} \text{Students who use tobacco products:} \hspace{0.1in}$

Must take precautions to guard against transmission of tobacco smells to patients and others. The majority of college associated clinical sites are tobacco-free campuses. Again, if you are sent home due to the smell of tobacco, it is an absence. Recurrence of the issue, as with all offensive odors, may result in a critical incident. http://tobaccofreeflorida.com/

OTHER DRESS CODE CONSIDERATIONS

- 1. Surgical scrubs may not be taken outside the hospital.
- 2. Students must abide by the dress code policies of the clinical facility in which they are obtaining experience. (i.e., if they do not allow white lab coats in the 'psych' ward, do not wear it there.)
- 3. Red bouffant surgical caps will be worn by NWFSC students during OR rotations/observations (site permitting). The caps are provided by the program and can be found in the radiology department.

CLINICAL ATTENDANCE POLICY

You will be assigned to clinical sites based on educational value as determined by the radiography clinical coordinator. Attendance at all scheduled clinical activities is necessary to meet course requirements and absence may affect the student's grade. Students are therefore urged to make every possible attempt to attend all clinical rotations. Students should report promptly each day to the assigned clinical site as designated by the Clinical Rotation Schedule. It is the student's responsibility to check the rotation schedule and report to the correct location. The program does not recognize absences as excused or not excused. The student is allowed a certain amount of absences each semester (see syllabi) – any more than allowed may result in dismissal from the program. As with any absence, it is required to give notification of absences.

NWFSC RADIOGRAPHY CLINICAL ATTENDANCE POLICY

Semester	DAYS of Allowed Absences without Penalty PER SEMESTER. If you are one (1) minute tardy, you have effectively missed that day of clinic.	DAYS MISSED for initial Grade deductions: Clinical Instructor Evaluation deductions in Professionalism and Dependability categories PLUS an additional 5% value deduction from overall grade applied at end of semester (after clinical final). Student will be required to make up one clinic day. *	DAYS MISSED for maximum grade of 75% Student will receive no higher than a 75% as the final adjusted clinical grade due to absences. Student will also be required to make up all clinic days over allowed absences per semester. *
Clinic I	2	3	4+
Clinic II	2	3	4+
Clinic III	3	4	5+
Clinic IV	3	4	5+
Clinic V	3	4	5+

*Students are required to make up all days in excess of allowed semester days in order to sit for the Clinical Final Exam. This must be accomplished *on or before the last day of classes*. Make-up clinic days are to be scheduled with NWFSC Clinical Instructor and Clinic Coordinator. Make-up day scheduling is dependent on clinic site space availability* and must only be scheduled during NWFSC operating hours. Excessive absenteeism may also be reflected in technologist evaluations, and subsequent grade. A student may be removed from the program for excessive absenteeism. See **Critical Incidents**.

Please note that if make up days are not completed, student will not pass the clinical semester. Also note that make-up days are not guaranteed and are limited by facility availability.

If Student is Absent:

- 1. The student must notify the hospital site clinical instructor/Preceptor **and** NWFSC Clinical Coordinator at least one hour prior to the beginning of the scheduled assignment. Messages may not be left with a department administration. Failure to follow this protocol may result in a critical incident violation report. If the student has a contagious illness or has an injury the student must bring a doctor's note allowing them to return to clinic without limitations (see essential functions).
- 2. Late Arrivals/Early Departures: Absences and/or tardiness directly affects patient care delivery. Reporting late/leaving early at clinical sites will result in a full day absence. Make arrangements to arrive early enough to sign in on time! There will be no substituting of clinical sites.
- 3. Excessive Absences: A student is considered to have an unsatisfactory attendance record when the student is absent more than the allowed number of absences. If a student exceeds the allowed amount of clinical absences, the student may earn a failing grade for the semester, and not be permitted to advance to the next semester.
 - a. Make-up days are NOT guaranteed depends on the number of hours, clinic site, available technologists, etc. Every attempt should be made by the student to coordinate make up days with the clinical instructor and/or coordinator thorough the semester.
 - b. If make-up clinical hours are permitted, realize that the student will still incur a grade penalty (see NWFSC RADIOGRAPHY CLINICAL ATTENDANCE POLICY on previous page).
 - **c.** Clinical Incompletes (with the exception of the final clinical course) are not given clinical time must be made up in the same clinical rotation.

OTHER CLINICAL CONSIDERATIONS:

- 1. **Clinical Objectives**: The student must meet all clinical objectives required for the semester. If the student does not meet all clinical objectives, the student will earn a failing grade. This includes mandatory semester Clinical Procedure Evaluations, Image and Procedure Evaluations, practice requirements, etc. See specific Clinic Syllabus for more details.
- 2. **Switching clinical rotation**: Not an option, it is prohibited unless approved by the program director and clinical coordinator.
- 3. Assigned Times: The student will attend clinical rotations according to schedule.
- 4. **Assigned Area**: the student is required to stay in their assigned area. Only the clinical instructor or designate may reassign student areas. In addition, the clinical coordinator must approve if this is a permanent re-assignment.
- 5. **Full Day**: The student should be in their assigned area at the scheduled time and is to remain there until the scheduled time has expired. Failure to comply may result in a critical incident. A 30-minute lunch break is permitted. The student will return to assigned area promptly upon return from lunch. An Additional two (2) fifteen (15) minute breaks are allowed during each shift, patient load permitting. Breaks must be coordinated with instructor/preceptor, etc.
- 6. If your department/site closes early before your shift ends, student must contact their immediate adjunct faculty member (see contact list).

CLINICAL HEALTH POLICY - Health Requirements

All students are required to comply with guidelines regarding a tuberculin test orchest x-ray, Hepatitis B vaccination series, Measles, Mumps, Rubella, and Tetanus before enrolling in clinical courses. Students are expected to be physically and mentally able to perform the essential functions of the radiography curriculum, and they may be requested to provide appropriate documentation. (See *Essential Functions* section of this handbook). **Students must adhere to the following schedule**:

	Health Requirement	Comment
1.	Health Certificate	Students must be evaluated by a medical professional for physical and emotional ability to comply with Essential Function in the program. <i>Available under FORMS in this handbook</i> .
2.	¹ Tuberculin Skin Test (Mantoux) (ppd)	The Mantoux must have been administered within the last 12 months and current/annually while in the radiography program. If the test is positive, a chest x-ray and report of physician's recommendations must be attached. If student is known to have a positive reaction, the student must submit a report of the chest x-ray. After initial chest x-ray, <u>ANNUAL</u> evaluation/screening for tuberculosis signs/systems must be submitted.
3.	Tdap	Vaccination is required within the past 10 years.
4.	*MMR (Measles, Mumps and Rubeola)	Measles (Rubeola)Two doses of live virus measles vaccine received on or after the first birthday or laboratory evidence of immunity are required for all students born on or after January 1, 1957. At least one dose of live virus measles vaccine is recommended for students born prior to 1957. <i>Mumps</i> - One dose of live virus vaccine on or after first birthday is required. <i>Rubella</i> - One dose of live virus vaccine on or after first birthday is required. <i>Mumps</i> - One dose of live virus vaccine on or after first birthday is required. <i>Mumps</i> - One dose of live virus vaccine on or after first birthday is required.
5.	* ² Hepatitis B	Hepatitis B immunization is required for all radiography students who have not discussed Hepatitis B vaccination with their health care provider and completed a declination form. The <u>series consists of three intramuscular doses of vaccine</u> , with the second and third doses given 1 to 6 months, respectively, after the first dose. It is required that students are tested for serologic response to the vaccine 1 to 6 months following the completion of the series.
6.	*Varicella	Immunity by positive hx of chicken pox or proof of varicella immunization.
7.	² Influenza	The current seasonal flu vaccine is mandatory at the clinic sites <u>ANNUALLY</u> ; however; some facilities allow the use of a mask if flu shot is declined. (DUE 01 OCTOBER).
8.	10-Panel Drug Screen	Students are required to submit to a drug screen as a component of the enrollment procedure. Substance abuse is inconsistent with the ethics of the practice of radiography. Students may be asked by the Program Director, NWFSC, or the affiliating clinical agency to submit to individual, group, and/or random drug screening at any time. The college reserves the right to determine the agency to conduct the drug screening. Refusal to comply with requested screening within the timeframe directed (usually 12-24 hours) will result in dismissal from the radiography program. (Available through <i>CastleBranch</i>).
	¹ Health Screening Q	TTERS MAY BE SUBMITTED IN LIEU OF VACCINATION RECORD. uestionnaire for History of Positive TB Skin Test available under FORMS in this handbook. s available under FORMS in this handbook. Additional Clinical Requirements may apply.

Personal Assumption of Responsibility for Disease &/or Injury

Northwest Florida State College Radiography students must comply with OSHA standards for hazardous materials control, infection control and exposure to harmful substances, including, but not limited to, blood or other body fluids.

Sudden Illness or Exposure to Communicable Disease

You are responsible for your own health care. Should you contract a communicable disease or be exposed to same via body fluids or other means, you must report such exposure of condition to your clinical instructor or preceptor **immediately**. Should immediate assessment & treatment be deemed necessary (including emergency care), you must comply with all agency and college policies regarding the occurrence, which may include payment for any treatment or other required exposure procedures. Further, you must complete all documents regarding the occurrence via agency/site incident as well as appropriate college incident reporting.

Accident

Should a student become injured in a clinical/lab/classroom, the student must report the incident as soon as possible to the Instructor or supervisor. The student will present a written explanation of the incident and give it to the clinical instructor. It is highly recommended the student fill out an incident report via RaiderNet. The incident report must be filled out within 60 days to file a claim.

NWFSC carries Student Accident Coverage, which works with the students' primary insurance carrier or independently if student does not have insurance. This student accident program provides coverage for college students injured while participating in covered college classes, labs and/or training. Once the course or program of study ends, coverage ends. The policy does not provide coverage for any returning student who wishes to take agility tests, re-certifications, etc. unless they are enrolled in a covered class. Please note that the policy only provides coverage for an injury to the student. An injury must be as a direct result of the accident which occurred during the covered activity and not from sickness or disease. If reimbursement for treatment is required, the student will notify the NWFSC facilities and risk manager IMMEDIATELY at stongek@nwfsc.edu. or (850) 729-5364.

Incident form is located under Raidernet at:

https://cm.maxient.com/reportingform.php?NorthwestFloridaSC&layout_id=3

ILLNESS

It is recommended that all students have insurance to cover personal illness while in the program. The college does not discriminate against any type of medical condition. All students must comply with the Essential Functions/Standards for the Radiography course of study. The student must report any health condition (including prescription medications or other treatment), which may potentially harm a client (for example, a febrile illness or infectious skin lesion) or otherwise render the student unfit for duty (arm or leg in cast etc.). Upon resolution of said condition, the student must bring a note from their medical provider (MD, DO, NP or PA), which verifies the student is able to meet all standards with no restrictions.

Note: If the student health status (physical or mental) is, in the opinion of the faculty, impaired in the delivery of care, the student may be required to submit proof of medical assessment by appropriate physician and/or agency and/or interventions to the program director. Should the student be unable to meet the program standards, the student may be dismissed from the program. The student may appeal the dismissal by contacting the Northwest Florida State College Radiography Program Director and following the appeals process outlined in the college handbook.

Substance Use &/Or Abuse

Substance Use&/Or Abuse Substance abuse is inconsistent with the ethics of radiography, the radiography program and the College. The student may be asked by the Radiography Program, Northwest Florida State College and/or the affiliating clinical agency to submit to individual, group and/or random drug screening at any time. The College reserves the right to determine the agency and time constraints in which to conduct the drug screening. The student is responsible for any costs involved. If the student fails a drug screening, or in some cases has a second dilute negative, the student may be dismissed from the radiography program.

Health Services/CampusSafety

http://catalog.nwfsc.edu/content.php?catoid=15&navoid=3148&hl=health+services&returnto=search http://catalog.nwfsc.edu/content.php?catoid=15&navoid=3148&hl=health+services&returnto=search#AIDS https://www.nwfsc.edu/students/campus-services/safety/

- **1.** AIDS information and counseling will be provided by a counselor in the Student Services areas on the Niceville and Fort Walton Beach campuses. Contact with the AIDS counselor is confidential.
- **2.** Alcohol and drug abuse information is available from a counselor located in Student Services on the Niceville and Fort Walton Beach campuses. Call a counselor at 729-5372. The counselor maintains information on local treatment programs and their locations.
- **3.** Available first aid, fire and emergency services call 911.

Students are warned that the use, manufacture, distribution, sale, or possession of alcoholic beverages or illicit drugs on campus or at any college-sponsored event or activity is prohibited by college policy, except as provided in Florida Statute 561.01 (17). Violation of this policy will subject a student to disciplinary action. The college will refer for prosecution any violation of local, state, or federal law.

Cardiopulmonary Resuscitation (CPR) Certification

Students are required to have CPR-BLS certification only through **American Heart Association BLS for Healthcare Providers** prior to clinical experiences in all radiography courses and to maintain certification while enrolled in the program. A copy of current CPR certification must be uploaded to **CastleBranch**. The CPR card must be valid through the entire semester in which the student is enrolled.

Documentation of Health and Safety Requirements

All documentation for Health and background/drug screen will be managed through **CastleBranch**. It is the student's responsibility to upload and maintain current documentation.

CRITICAL INCIDENT POLICY

Grounds for termination from the Radiography Program. What is a critical incident?

- 1. A critical incident is defined by the instructor (based on the expertise and knowledge of the instructor) and/or the Program Director, supported by established standards of practice as any incident in which the health or the well-being of the client or the threat of same is threatened or jeopardized due to the action of a student. If the clinical instructor prevents an error, the student is still at fault.
- 2. A critical incident is also defined as any behavior which undermines the professionalism of the institution, program and facilities.
- 3. A critical incident is grounds for dismissal from the course and student will earn a failing grade of zero in the course and will be unable to continue in the radiography program and may be deemed not in good standing. Additionally, program officials may report critical incidents to the ARRT Ethics Review Board.

Procedure

Instructor will document a critical incident on the Radiography Student Conference Form. The form will include all pertinent information and the behavior(s) will be identified. The instructor will meet with the student to review the behavior(s), make recommendations, give action plan and obtain student comments and signature. The student is responsible for reviewing the report on the Trajecsys platform. The Instructor may also file an incident report utilizing NWFSC maxient platform.

Penalty

Disciplinary actions include, but are not limited to, grade reductions, remediation, and dismissal from the program, at the discretion of the Program Director with the recommendations of radiography program associates.

Appeals

See college grievance procedures. http://catalog.nwfsc.edu/content.php?catoid=17&navoid=3925#Grievance_Procedures

Examples of Critical Incident behaviors include, but are not limited to the following:

- 1. Cheating in any form or fashion classroom, clinical, laboratory, or elsewhere.
- 2. Functioning outside the scope of practice allowed in the American Registry of Radiologic Technologists Guidelines.
- 3. Failure to meet safety needs of patient, self, and others.
- 4. Radiographing wrong body part or insufficient analysis of orders/request/patient assessment.
- 6. Unable to successfully complete category during semester assigned.
- 7. Failure to comply with radiation safety procedures for patient, family, faculty, staff, students and self such as failure to shield, excessive radiation, mistaken radiation and so on. This applies to both clinical and laboratory settings.
- 8. Failure to communicate such things as changes in the client's condition or equipment error etc.
- 9. Failure to observe ethics such as coming to clinical while chemically impaired or ill with a communicable disease.
- 10. Breach of confidentiality HIPAA, gossiping, posting clinical (other) information on social networks etc.
- 11. Falsifying information including deception, being party to deceptive practices, other falsification.
- 12. Abandoning a client to include, but not limited to leaving the clinical area for any reason without reporting the client's condition to the assigned preceptor and/or instructor or leaving the client unattended. Abandoning patient/technologist/faculty member/department etc. while assigned to clinic.
- 13. Stealing from an affiliated agency or the college.
- 14. Talking or texting on personal communication devices during RTE courses.
- 15. Not following Dress Code per Handbook.
- 16. Being removed from clinical at the request of the facility, faculty or program.
- 17. Nonprofessional behavior.
- 18. Attempting Competencies on exams prior to having all necessary practices refer to number 2.
- $19. \ {\rm Accessing \ PACS \ or \ other \ filing \ systems \ without \ supervision \ of \ a \ technologist.}$
- 20. Excessive absenteeism.
- 21. Failure to complete and maintain health records mandated by clinical facilities, i.e. Vaccinations and CPR.

DOCUMENTATION OF INCIDENTS OR CODE OF CONDUCT VIOLATIONS:

Faculty may report any incident involving students via the MAXIENT platform. This includes Student Code of Conduct Violations, Discrimination/Sexual Harassment Complaints, and/or Incident and Injury Reporting Student may also report incidents via the MAXIENT platform including Formal Grievances/Appeals, Discrimination/Sexual Harassment Complaints, and/or Incident and Injury Reporting.

CLINICAL ORIENTATION POLICY

Students are required to complete all Clinical Site orientation packets issued by each facility within the designated timeframe established by the clinical sites. Failure to comply may result in immediate dismissal from the program. Students must also realize that Clinical Site scheduling is solely up to the discretion of the Clinical Coordinator.

SMOKING POLICY

All of the clinical settings utilized by NWFSC are "Smoke Free" facilities. There should be no smoking at the clinical facilities. If you leave the premises during a break and choose to smoke, realize you may be denied re-admittance to facility per facility protocol. If you are released from clinic due to hygiene or other issues, it is an absence. If the behavior continues, it is a critical incidence. See clinical attire. **RADIATION SAFETY**

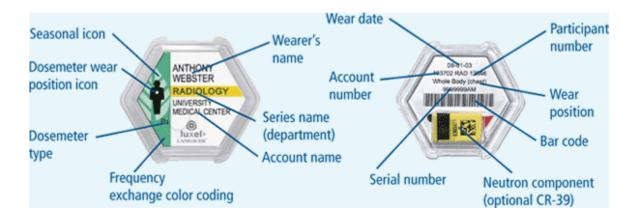
1. <u>RSO CONTACT:</u>

- a. The Radiation Safety Officer (RSO) is the person who is responsible for all programmatic radiation safety matters.
- b. The NWFSC Radiation Safety Officer (RSO): Ursula Hummel, BS ARRT RT(R)(CT)
 - i. Email: hummelu@nwfsc.edu
 - ii. Office: 850-729-6457
- 2. GENERAL RADIATION SAFETY:
 - a. AUTHORIZED OPERATION:
 - i. STAFF RADIOGRAPHERS: Medical x-ray procedures shall be performed only by a qualified Radiographer minimally holding an appropriate current license from the Florida Department of Health and only when and as authorized by a licensed physician or

designee. The staff radiographers must retain current licensure with the American Registry of Radiologic Technologists (ARRT).

- ii. STUDENT RADIOGRAPHERS: Students may operate equipment under the direct supervision of a staff Radiographer only when and as authorized by a licensed physician. Student Radiographers may operate radiographic equipment only under direct supervision during the first 3 clinical semester rotations.
- 3. BEAM RESTRICTION & GONADAL SHIELDING:
 - a. GENERAL: The beam shall be limited to the area of clinical interest during both radiographic and fluoroscopic examinations. At no time should exposures be made where the student could come in contact with the direct beam. This requires restricting the exposed field size to the actual area of interest and/or the image receptor, whichever is smaller.
 - b. GONADAL SHIELDING: Shielding of the gonads on all patients, regardless of age, shall be employed for all radiographic procedures and such shields do not interfere with the examination.
 - c. Failure to comply results in critical incident reporting.
- 4. CONTROL BOOTH STANDARDS
 - a. HAND CONTROLS: All hand exposure controls are mounted in the control booth in such a way as to prevent the operator from making an exposure while in an unshielded position. This will be accomplished by permanent attachment of the hand control and/or by limiting the length of the exposure cord. If through wear or any other reason a hand control is found to be compromised, the Radiology Supervisor shall be notified at once.
 - b. UNSHIELDED PERSONNEL: All unshielded student radiographers shall stand in such a position as to assure that their entire body is shielded by the control booth barrier or by a portable protective barrier during radiographic examinations involving stationary x-ray units.
- 5. DOSIMETRY:
 - a. The Radiography Program and the affiliated hospitals operate under the radiation protection concepts of ALARA (As Low As Reasonably Achievable). This principal of employing proper safety procedures benefits the patient, student, and others.
 - b. Each student will be issued a radiation monitoring device, referred to as a dosimeter. A radiation monitoring device records a person's exposure to radiation. The student must wear the radiation monitoring device at all times during clinical assignments. Students will not be permitted to work in clinical/Lab areas without the dosimeter. A new dosimeter is issued to the student every other month to replace the previous device. Each student is responsible for exchanging his/her dosimeter at this time.
 - Dosimeter Exchange Policy: Exchange occurs bi-monthly (six times annually). Students are required to exchange by the date given by the RSO. Failure to exchange during this time frame will result in missed clinic day(s). Additionally, students are required to initial/date Landauer radiation reports once disseminate by RSO Reports will be made available within 30 business days of receipt and can be located on the RSO door (Bldg 420, Rm 314). Failure to do so will result in a critical incident.

Radiography Landauer Dosimeter Log



INSTRUCTIONS:

Dosimeter readings are reported Bi-Monthly (six times annually). **Students are required to review report and initial next to their name.** Failure to do so may result in a clinical grade penalty. If the student has a concern regarding their radiation exposure, whether a high value is displayed OR if the student has been involved in practices that would result in a high reading, they must contact the RSO Immediately.

The Radiation Safety Officer (RSO) is responsible for reviewing reports and counseling students who exceed or are in danger of exceeding any of the limits below.

	Adult	Minor (< 18 yo)	Fetal (total gestation)	Fetal (monthly)	Public	
NWFSC Radiography Bi-Monthly	50 mrem	5 mrem	5 mrem	0.5 mrem	N/A	
NWFSC Radiography Annual	100 mrem	10 mrem	10 mrem	1 mrem	N/A	
NRC* Regulation	5000 mrem	500 mrem	500 mrem	50 mrem	100 mrem	

Threshold Limits

*NCRP Report #116

Radiation Safety Officer (RSO): Ursula Hummel, RT(R)(CT)

hummelu@nwfsc.edu 850.729.6457

- c. Further Dosimeter Instructions:
 - i. Do not wear the radiation monitoring device when having dental or medical radiographs as a patient.
 - ii. The Radiography Program's policy is to have students wear the radiation monitoring device at collar level facing outward on his/her uniform. The dosimeter is not to worn lower than the student's sternal notch.
 - iii. During fluoroscopy procedures the student wears the dosimeter at the collar level, outside the lead apron.
- d. Radiation Exposure Reports:
 - i. Students will wear dosimeter to every procedures class/lab/clinic failure to do so may impact your overall grade for procedures and clinic.
 - Dosimeter exchange Policy: Exchange occurs bi-monthly (six times annually). Students are required to exchange by the date given by the RSO. Failure to exchange during this time frame will result in missed clinic day(s). Additionally, students are required to initial/date Landauer radiation reports once disseminate by RSO. Reports will be made available within 30 business days of receipt and can be located on the RSO door (Bldg. 420, Rm 314). Failure to do so will result in a critical incident.

- iii. More information concerning occupational dose limits may be found at the United States Nuclear Regulatory Commission (U.S.NRC) https://www.nrc.gov/reading-rm/doc- collections/cfr/part020/full-text.html#part020-1208
- iv. NWFSC has established a threshold for all students. If the threshold is exceeded, counseling will ensue with possible clinical site modifications. Students are not permitted to attend clinic if NRC limits are exceeded and will result in delayed program completion.
- v. Refer to threshold limits above.

6. RADIATION PROTECTION BEST PRACTICES - STUDENT

- a. The student will adhere to proper radiation practices and policies consistent with clinical policies and the scope of practice in Radiography.
 - i. Students will wear program issued radiation monitors and change them out promptly.
 - ii. Students will completely stand behind the lead lined control area when making an exposure.
 - iii. All doors must be closed in each radiographic room for all examinations.
 - iv. When performing mobile examinations, the student must stand at least six feet from the radiation source and is recommended to wear a lead apron and thyroid shield when the exposure is being made. If the student is not making the exposure, he/she should leave the room or step further away than six feet. If student is making exposure, always announce that exposure will be made and allow time for other individuals to move away from the area before making exposure.
 - v. **NO HOLD POLICY**-Student will not stand out and hold a patient during a radiographic exposure. Students will never under any circumstances hold an image receptor.
 - vi. Student will not perform a radiographic exposure on any person that has not been ordered by a physician or other authorized personnel.
 - vii. Student will always utilize gonadal shielding on their patients (failure to do so may result in a zero on the exam and a critical incident documentation).
 - viii. **FLUOROSCOPY POLICY** Students must abide by ALARA and the three cardinal rules of Time, Distance, and Shielding when participating in fluoroscopic exams.
 - FIVE (5) MINUTE TIMER: The fluoroscopic units are equipped with a five (5) minute timer that will (a) initiate an audible alarm and (b) may disrupt the fluoroscopy. This timer is not to be reset without the permission of the supervising physician.
 - SHIELDING: Protective leaded aprons shall be worn by all persons in a fluoroscopy room or with a portable fluoroscopy unit. Protective lead gloves and/or protective lead collars should be worn as needed. Only necessary persons shall be in the room during fluoroscopy. When assisting fluoroscopic procedures, the student must wear a lead apron, never turn back on source of radiation (unless wearing wrap around apron) and should remain at least two feet away from the table during fluoroscopy (unless assisting patient). Other radiation protection devices, such as thyroid shields, leaded gloves and glasses, are available and should be utilized whenever applicable. Student Radiographers should not have any body part except their protected hand(s) within the useful beam. A protective glove of at least 0.25mm lead equivalent shall be worn whenever the hand is placed within or near the radiation field. If the student radiographer must hold during a fluoroscopic procedure, lead shielding (lead pad) must be placed at the appropriate location on the table. The student radiographer who is administering the barium for a large intestine (colon) study should stand at the foot of the table during fluoroscopy. Fluoroscopic examinations shall be performed with the beam limited to the area of clinical interest.
 - ix. Students will follow the ALARA principles
 - x. Students will self-disclose violations of the policies.
 - xi. Radiation protection of the patient is the responsibility of the student.
 - xii. Students will use proper technical factors.

7. RADIATION PROTECTION BEST PRACTICES - PATIENT

a. Prior to any radiographic examination being performed, a licensed practitioner must provide a proper prescription for the exam ordered. This must be written and include the patient's name, ordering physician, examination to be performed and indications.

- b. Prior to the patient being radiographed, the student, under the guidance of the instructor or technologist, should follow the steps for informed consent in a confidential manner:
 - $\dot{i}.~$ Radiation protection of the patient is the responsibility of the student.
 - ii. Verify the identity of the patient by at least two prescribed methods.
 - iii. Introduce self as a student to the patient.
 - iv. Explain the procedure requested to the patient.
 - v. Acquire permission from the patient to proceed with the exam.
 - vi. Obtain and record patient history.
 - vii. Female patients of childbearing age are to be asked if there is any possibility of pregnancy.
 - viii. If the information correlates, the examination may be performed.
 - ix. If any information does not correspond, check the orders with your supervising technologist, supervisor, or clinical instructor.
 - X. The patient and anyone in the immediate area is provided with an appropriate lead shield for all exposures (student responsibility)
 - xi. The radiation field is to be collimated only large enough to include the anatomical part being radiographed. Radiation field size must never exceed the image receptor size. Exposure factors must be kept ALARA.

8. MOBILE/OPERATING ROOM RADIOGRAPHY:

- a. AUTHORIZED PERSONNEL: Only qualified Staff Radiographers and Student Radiographers shall operate the radiation equipment during a procedure.
- b. SHIELDING OF STAFF: All Student Radiographers shall wear lead aprons during the operation of all mobile radiographic units. All Student Radiographers shall stand back as far as possible (a minimum of six (6) feet from the patient and the x-ray tube during exposures). Students shall never be in the primary beam. Students shall never hold the patient or image receptor.
- c. SHIELDING OF NON-PARTICIPANTS: Hospital personnel, family members, and/or visitors in the critical care areas (e.g. Emergency Room, Intensive Care Units, etc.) will be either given a protective lead apron or instructed to leave the immediate area before an exposure is made.
- d. SOURCE-SKIN DISTANCE: The portable radiographic units shall not be operated with a source-skin distance (SSD) of less than twelve (12) inches.

9. PREGNANCY POLICY-PATIENTS

- a. GENERAL: Protection of the embryo or fetus or the irradiation of women who may be pregnant shall be given special consideration. If the patient is pregnant or suspects that she is pregnant, the Student Radiographer will comply with facility protocol prior to continuing the radiographic examination.
- b. SHIELDING: Shielding of all potentially pregnant patients is required unless its presence interferes with the examination.

10. PREGNANCY POLICY-STUDENTS

- a. **Introduction:** This policy has been adopted for those pregnant students enrolled in a program in which they are exposed to ionizing radiation. Northwest Florida State College is very interested in the protection of the unborn child and will take every reasonable step to ensure the safety of the mother and the unborn child throughout the pregnancy. Current radiation protection standards and scientific evaluations have demonstrated that, with proper protection, the student may work safely throughout the term of the pregnancy. The purpose of this policy is to provide the pregnant student with necessary protection in accordance with all standards and regulations while at the same time assuring the performance of assigned tasks throughout the pregnancy. Please note that the Clinical essential functions and performance standards must continue to be met- this radiation policy is exclusive to dosages associated with pregnant declared student's radiographers who are exposed to radiation.
- b. **DECLARED PREGNANT STUDENT**: When a student confirms that she is pregnant, she has two primary choices:
 - i. OPTION 1: She may choose to NOT declare the pregnancy, in which case no changes will be made to the student's schedule and the embryo/fetus will be subject to the same radiation dose limits that apply to other occupational workers.
 - OPTION 2: If the student decides to declare the pregnancy, she must do so in writing.
 Once the student completes a "Declaration of Pregnancy" (see below form), she needs to meet with the Radiography Program Director and RSO to discuss her options. These include the following:

- She may choose to withdraw from the program and re-enter with the next cohort after delivery to complete the Radiography Program.
- She may choose to continue the program without interruption of the routine clinical rotations. The Program Director, faculty and student will take appropriate precautions, the purpose of which is to assure that the radiation exposure to the embryo/fetus does not exceed any evaluated threshold dose. Exceeding threshold doses warrants an evaluation as to the source and mannerisms of the exposure. This could necessitate a change in the schedule to avoid areas of clinical practice that may expose the student to higher radiation doses, i.e., mobile C-arm fluoroscopy, mobile radiographic exams and fluoroscopy. This option might result in a delay in graduation until those clinical rotations could be completed.
- She may choose to discontinue clinical rotations and remain in the current semester academic classes until after delivery, and then complete remaining clinical and academic education. This option would delay completion of the program.
- The student may *Withdraw the Declaration of Pregnancy*, **in writing**, (see below) at any time if she believes that it is in her best interest to do so, and the lower dose limit for the embryo/fetus would no longer apply.
- iii. Protective devices during pregnancy:
 - Dosimeter designated for use under the lead apron at the waist level must be properly managed at all times. **Under no circumstances should the fetal and student badges be reversed.** Proper utilization of dosimeters during radiation exposure is mandatory.
 - Lead aprons provided by the clinical site or by the school must be worn at all times that the pregnant or potentially pregnant student receives radiation exposure. Care should be taken to reduce and eliminate unnecessary exposure. Using these protective measures, the student should be able to perform normal duties throughout the pregnancy without fear of excessive radiation exposure to the unborn child.

REFERENCES FOR RADIATION REGULATIONS:

- 1. National Council on Radiation Protection and Measurement: LimitationofExposuretoIonizingRadiation.Report#116
- 2. National Council on Radiation Protection and Measurement: RadiationProtectionforMedicalandAlliedHealthPersonnel, Report #105
- 3. National Council on Radiation Protection and Measurement: <u>RadiationStructuralShieldingDesignandEvaluationfor Medical,Use of</u> <u>X-Ray Gamma Rays of Energies Up to 10 MEV, Report #49</u>
- 4. National Council on Radiation Protection and Measurement: RadiationProtectioninPediatricRadiology, Report#68

NORTHWEST FLORIDA STATE COLLEGE

Radiography Program Student Pregnancy Declaration/Withdrawal Form

INSTRUCTIONS: Complete applicable declaration/withdrawal, strike through and initial non-applicable. Submit to RSO.

Declaration of Pregnancy

To Whom It May Concern:

In accordance with current regulations, I wish to declare that I am pregnant. I believe I became pregnant in_____(only the month and year need be provided).

In making this declaration, I wish to be afforded the protection that the unborn child shall not receive in excess of limits established below. If the threshold is exceeded, counseling will ensue with possible clinical site modifications. Students are not permitted to attend clinic if NRC limits are exceeded and will result in delayed program completion.

	Fetal (total gestation)	Fetal (monthly)
NWFSC Radiography Bi-Monthly	5 mrem	0.5 mrem
NWFSC Radiography Annual	10 mrem	1 mrem
NRC* Regulation	500 mrem	50 mrem

Student Name RECEIPT OF DECLARATION ACKNO	Signature WLEDGED:	Date
		(/)
Radiation Safety Officer Name	Signature	Date Fetal monitor ordered (date/initial)
Radiography Program Director Name	Signature	Date

Withdrawal of Pregnancy Declaration

To Whom It May Concern,

Effective immediately, I am withdrawing my previous declaration of pregnancy. I understand that by submitting this form I agree to the removal of any clinical scheduling changes due to my declaration of pregnancy. I realize dose limits will revert to pre-declaration limits, and to the termination of any radiation monitoring that was added due to my declaration of pregnancy.

Student Name RECEIPT OF WITHDRAWAL A	Signature CKNOWLEDGED:	Date
Radiation Safety Officer Name	Signature	Date
Radiography Program Director Name	Signature	Date

SAFETY RULES FOR CLINICAL PRACTICE

As a member of the medical team, you are responsible for the safety of the patients and personnel with whom you come in contact. Therefore, it is important that you follow certain basic rules regarding the overall safety of patients and personnel.

- 1. Follow the As Low As Reasonably Achievable (ALARA) principles
- 2. Do not leave any patient unattended in the radiology department.
- 3. Make sure you have the correct patient. Ask the patient his/her name and check the identification band. You can be charged with battery for performing a radiographic examination on the wrong patient or performing the wrong examination on a patient. At a minimum you will have a documented critical incident, and face dismissal from the program.
- 4. Secure all locks for wheelchairs, stretchers, or beds before allowing a patient to enter or exit said vehicle.
- 5. Secure all seat belts, rails or other restraints for wheelchairs, stretchers and beds before transporting patients.
- 6. Do not allow the patient to extend arms or legs from the transporting vehicle.
- 7. Loosen all restraints or seat belts before instructing a patient to move from wheelchair, stretcher or bed.
- 8. When returning a patient to a room, secure all bed rails or other restraining devices before leaving patients in the room. LOWER BED DOWN TO LOWEST LEVEL.
- 9. Report to the charge nurse prior to removing a patient from the room and upon returning the patient to his/her room.
- 10. Obey all "No Smoking" signs for the safety of your patient as well as yourself. These laws are posted in an effort to adhere to state law.
- 11. Observe all connecting tubing, such as catheters, intravenous tubing, drainage tubes and suction tubes. Do not allow them to become twisted or tautly pulled during the transfer of a patient from one area to another.
- 12. Observe body fluid and standard precautions at all times.
- 13. Be prepared to react according to the facility's disaster, fire or CPR plan.

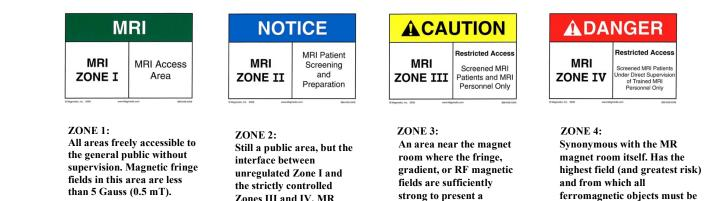
Students are responsible for reacting and participating in any/all drills conducted by the respective clinical sites. Student status does not exempt any student from the responsibility of learning emergency codes of the respective clinical site.

- 14. Do not receive or give a patient any type of food, drink or medication unless requested by a qualified physician, technologist, or nurse.
- 15. Respect the patient's right to privacy. Make sure he/she is covered as much as possible during the exam and at any other time while in your care.
- 16. Do not receive gifts/presents from any patient.
- 17. Students are **NOT** permitted to enter **AIRBORNE PRECAUTION** rooms or participate in examinations on patients who are on **AIRBORNE PRECAUTIONS**. No exceptions.

MRI SAFETY POLICY

In the event of the need for student assistance in MRI for patient transfers, etc., students are required to complete an MRI selfscreening in order to comply with hospital and the JRCERT regulations at the time of matriculation. Any selection of YES or UNSURE on the screening form found under FORMS in this handbook deems the student initially ineligible to enter specified MRI zones until further cleared by the MRI department. Students must self-disclose to all clinical staff if they are unable to enter MRI Zones 3 and 4.

Additional site-specific clearance is required during optional MRI rotations in the final clinical semester. The form must be uploaded on the CastleBranch platform.



CERTIFICATION PROCEDURES

Graduates of the NWFSC Radiography program will be eligible to apply for certification by the American Registry of Radiologic Technologists (ARRT). The fee for applicants at this writing is \$200.

physical hazard to

personnel.

unscreened patients and

excluded.

Eligibility for the examination depends upon the following:

1. Completion of all general education requirements for graduation from NWFSC.

Zones III and IV. MR

occurs here under

safety screening typically

technologist supervision.

- 2. Completion of all RTE courses.
- 3. Meet all ethical requirements
- 4. Completion of the application and mailing to the ARRT. Applications will be made available through the radiography program, but it is the student's responsibility to complete the application, have the program director verify and sign the application and mail it to the ARRT for processing.
- 5. Schedule testing date with Pearson VUE once the ARRT has processed the application.

https://www.arrt.org/earn-arrt-credentials/requirements/examination-requirement

Several professional organizations have been established for individuals practicing in the field of Radiologic Technology. Membership in these organizations is highly recommended. Students are encouraged to join and become actively involved in the American Society of Radiologic Technologists. Discounted student rates apply at www.ASRT.org.

NWFSC Radiography Program - HANDBOOK ACKNOWLEDGEMENT FORM

Please initial each for declaration of understanding:

_____I understand and will comply with all college, clinical and didactic requirements throughout the Radiography Program.

_____I understand and acknowledge that the inability to meet the physical, psychological or other requirements will result in removal from the clinical site which, in turn, will result in a failing grade in clinical.

I understand that individual physical clinical requirements include, but *are not limited to*: rapid pace walking, extended periods of standing, lifting patients, transporting patients, stocking rooms, cleaning up rooms, cleaning up after patients, cleaning mobile and portable equipment, wearing lead aprons and accessories for extended period of time while performing exams, and other tasks associated with an imaging department.

_____I understand that some of the physiological requirements include but *are not limited to*: Direct contact with patient and bodily fluids, communication with difficult patients (and others), operating room blood & sterile protocol scenarios.

I understand that other clinical requirements include *but are not limited to*: Competency requirements, safety of self and patients (also part of physical and psychological requirements), following program handbook, clinical syllabus, health and safety requirements and college handbook and rules therein.

_____I understand that much of the exam procedures and patient login/logout procedures are computer based and I will be responsible for learning the full-scope of using digital equipment to perform and document radiography procedures.

_____I understand that information in the Student Handbook and Clinical Manual, Course Syllabi, and Clinical Procedures is subject to change. I will be held accountable for these changes. Any changes will be provided to the student in written form.

_____I understand the radiation policy for all students and patients.

_____I understand the radiation policy for pregnant students.

_____I understand the radiation policy for radiography students who are not declared pregnant.

_____I understand the MRI safety policy.

_____I understand that I may be dismissed from the Radiography Program for failure to follow any of the policies and Procedures outlined in the College handbook and the Radiography Handbook.

_____I understand that if I have any questions about the College or radiography handbook, I need to personally address the concerns with the appropriate parties (use chain of command).

_____I understand that the minimum grade for RTE classes is a 75% and failure to meet that score will remove me from the radiography program.

_____I understand that a score of 75% must be made on the final exam and failure to meet that score will remove me from the radiography program. A score lower than 75% will be the recorded grade for the glass.

_____I understand that dismissal from the clinical site will result in a zero (0) for the course and dismissal from the radiography Program.

_____I understand that failure to comply with programmatic and/or collegiate policies may result in dismissal from clinical and/or didactic courses, which may result in a zero recorded course grade and dismissal from the program.

Program Director Name Signature Date	Student Name	Signature	Date
	Program Director Name	Signature	Date

NWFSC Radiography Program - HIPAA POLICY Statement on Confidentiality and Dissemination of Patient Information

Given the nature of our work, it is imperative that we maintain the confidence of patient information that we receive in the course of our clinical experiences. Northwest Florida State College (NWFSC) prohibits the gathering of any patient information unless required for purposes of treatment, payment, or health care operations and discussions of <u>protected</u> health Information (PHI) within the organization should be limited. Acceptable uses of PHI within the organization include, but are not limited to, exchange of patient information needed for the treatment of the patient, billing, and other essential health care operations, peer review, internal audits and quality assurance activities.

I understand that NWFSC students provide services to patients that are private and confidential and that I am a crucial step in respecting the privacy rights of patients. I understand that it is necessary, in the rendering of services, that patients provide personal information and that such information may exist in a variety of forms such as electronic, oral, written or photographic and that all such information is strictly confidential and protected by federal and state laws.

I agree that I will comply with all confidentiality policies and procedures. If I, at any time, knowingly or inadvertently breach the patient confidentiality policies and procedures, I agree to notify the program Coordinator immediately. In addition, I understand that a breach of patient confidentiality may result in suspension or expulsion from the program. I also understand that a wrongful breach of patient confidentiality could personally subject me to criminal and civil penalties.

I understand all privacy policies and procedures that have been provided to me by NWFSC. I agree to abide by all policies or be subject to disciplinary action, which may include verbal or written warning, suspension, or expulsion. This does not alter the nature of the existing relationship between NWFSC and me.

Student Name

Signature

Date

NWFSC Radiography Program - RELEASE OF INFORMATION

Student Private Health Information

I,_______(student candidate name), hereby grant permission to the Northwest Florida State College Radiography Program to release my Health, Safety and Security Background Information¹ to designated NWFSC Radiography Program Clinical Site Affiliates². I understand that any information disseminated will strictly be used to verify and approve student access to each clinical site. HIPAA and FERPA Guidelines will be strictly maintained and protected. This information will not be otherwise distributed.

Students who are rejected by any Clinical Site may be withdrawn from the Radiography Program.

¹Health, Safety and Security Background Information

- Immunization History
- Background Check Results
- 10-Panel Drug Screen Results
- Health Certificate
- Any orientation documentation (per facility)

²NWFSC Radiography Program Clinical Site Affiliates:

- North Okaloosa Medical Center
- Fort Walton Beach Medical Center
- Destin Emergency Room
- Twin Cities Hospital
- Sacred Heart Health Systems, INC.
- Orthopaedic Associates
- White Wilson Medical Center
- HealthMark Regional Medical Center

Print NameSignature (Sign in ink in the presence of Notary Public)Date

Sworn to and subscribed to me this	day of
20	

STAMP:

Signature of Notary Public

Radiography Program Handbook 2018 - 2019

NORTHWEST FLORIDA STATE COLLEGE-Radiography

_of

Permission to Use Photographs and/or Other Personal Information Please upload to RTE 1000 D2L DropBox (Summer 1)

(Name of Student/Participant)

(Address)

Give Northwest Florida State College the absolute and irrevocable right to use my photograph(s) as recorded on film, video or other medium, and to identify me by name, if deemed appropriate by the college, in all forms, manner and media, including but not limited to, display, illustration, advertising, promotion, electronic transmission, for other college purposes. For these purposes, I relinquish my personal rights under the Family Educational Rights and Privacy Laws and release NWF State College from any liability for the aforesaid use.

(City)

I understand that said photograph(s) shall be the sole property of NWF State College and may be copyrighted in its own name or any other name it may choose.

Student Name

Signature

A parent or guardian granting permission of person(s) who are **under 18 years of age** must complete the following:

I, _____, of (Name of Parent/Guardian)

(Address)

The Parent(s)/Guardian(s) of______, do hereby agree to all the provisions of the above release on behalf of my son/daughter.

(Parent/Guardian Name

Signature

Date

55

(City)

(State) (ZIP)

Date

(ZIP)

(State)

NORTHWEST FLORIDA STATE COLLEGE - RADIOGRAPHY

CHECK OFF LIST (For student use only. Not to be submitted to program) MUST BE COMPLETED BY THE FIRST DAY OF SUMMER SEMESTER.

- D Purchase the following: (Available at Bookstore)
 - Clinical uniforms
 - White Name Plate
 - Radiographic Markers (First numbered set)
 - Appropriate footwear (May be purchased outside of Bookstore)
- CPR through American Heart Association ONLY!! (BLS with AED for HealthCare Providers.)
- □ Register with *CastleBranch*: *
 - Authorize Background Check
 - Upload Radiography Program Health Certificate
 - Upload Immunizations
 - Upload a copy of Driver's License or other government issued photo ID.
 - Upload CPR Card
- □ Print, Sign and upload to the following to *CastleBranch*: *
 - Handbook Policy Acknowledgement Form
 - HIPAA Policy
 - Release of Information
 - MRI Safety Screening Form

□ Complete all Clinical Orientation Requirements* (*Packets Due on 3rd day of Orientation*. *Keep a copy for your records and upload to CastleBranch ASAP.*)

- North Okaloosa Medical Center (Packet)
- Fort Walton Beach Medical Center (Packet)
- Twin Cities Hospital (Packet)
- Sacred Heart Health Systems, INC. (Packet)
- Purchase books for RTE 1000
 - Updated ISBN given during Orientation.

* All Documentation associated with **CastleBranch** must be listed as COMPLETE. It is strongly recommended that students begin this process immediately in order to have ample time to comply with requirements. Facilities may deny student privileges if any clinical documentation/orientation/requirements are incomplete. Failure to comply with Facility Requirements may result in immediate dismissal from the program.

Northwest Florida State College MRI Screening Form

Student Name (Please Print):_

All Northwest Florida State College radiography students must be pre-screened for MRI safety prior to any clinical observation or rotation. This is a generalized screening form, to be filled out by the student radiographer. Any answer of yes and/or unsure makes the student ineligible to assist/rotate/observe in the MRI suite until such time that the yes or unsure is deemed an actual no. During the last clinical rotation, if a student desires a rotation in MRI, the student MUST be screened again, this time by the facility protocol and the form must be verified with an MRI technologist.


Do you have, or have you ever had in your lifetime:	YES	NO	UNSURE
1. Exposure to metal dust			
2. Metal fragments in the eyes			
3. Prosthetic devices			
4. Cochlear Implants			
5. Surgical Aneurysm Clips			
6. Cardiac Pacemaker or pacer leads			
7. Neuro or bio stimulator			
8. Implanted infusion pump			
9. Heart Valve Replacement			
10. Shrapnel, bullets, or have been shot			
11. Hearing aids			
12. Cataract surgery with lens implant			
13. False eye			
14. Tattoo (anywhere, any size)			

If you have answered "Yes" or "Unsure" to any of the above statements, please explain here. Any surgical implantation, or if you have any other implanted device, (INCLUDING IUDs or other birth control devices) please state here the year of the surgery, make and model of implant, and what city/country you had the surgery performed.

By signing below, I acknowledge that I have read and truthfully completed this document on the

_____day of______, 20_____.

Signature Witness MRI NOTICE ACAUTION estricted Access MRI Patient MRI MRI MRI MRI MRI Access Screening Screened MRI Screened MRI Patients and ZONE II ZONE III Patients and MRI ZONE I Area ZONE IV nder Direct Superv of Trained MRI Personnel Only Preparation Personnel Only ZONE 1: ZONE 2: ZONE 3: ZONE 4: All areas freely accessible to the Still a public area, but the interface An area near the magnet room where Synonymous with the MR magnet general public without supervision. between unregulated Zone I and the the fringe, gradient, or RF magnetic room itself. Has the highest field (and Magnetic fringe fields in this area are strictly controlled Zones III and IV. MR fields are sufficiently strong to greatest risk) and from which all less than 5 Gauss (0.5 mT). ferromagnetic objects must be safety screening typically occurs here present a physical hazard to under technologist supervision. unscreened patients and personnel. excluded.



STUDENT INSTRUCTIONS:

- You <u>MUST</u> complete page 1(Health History) BEFORE your appointment with the healthcare provider.
- You <u>MUST</u> review page 3 (Performance Standards) BEFORE your appointment with the healthcare provider so that you are familiar with all standards.
- Also, complete page 4 (Latex Sensitivity Questionnaire) BEFORE your appointment with the healthcare provider. If you have concerns about a possible latex sensitivity, be ready to discuss this at your appointment.
- PROOF OF IMMUNIZATION IS REQUIRED. If your immunization record is incomplete or not available, titers will need to be ordered by the healthcare provider, and there will be a delay in completing the health certificate. Please plan ahead to ensure that you can meet submission deadlines.
- When completed, make a copy of all documents for your records and submit the Health Certificate in order, and other supporting documents to CastleBranch.

HEALTHCARE PROVIDER INSTRUCTIONS:

- Please review the completed health history on page 1 with the student candidate.
- Complete pages 2 and 3, including signature (or initials where indicated) and official stamp.
- Page 4 is a Latex Sensitivity Questionnaire that the student candidate completes. If s/he has a concern about latex sensitivity, s/he may seek advice from you at the appointment.
- Pages 5 and 6 will be completed by the student candidate and do not require healthcare provider attention.

Thank you. We appreciate your careful attention to this important document. Please feel free to contact us if you have any questions or concerns.

Grace M. Stewart

Grace Stewart, MLS, ARRT RT(R)(CT) NWFSC Radiography Program Director 850-729-6462

NAME:

REV: 02/22/2018 UH

NWFSC RADIOGRAPHY PROGRAM – HEALTH CERTIFICATE

Radiography Program Health Certificate

To be completed by st Complete this page b		(1	1 /	nination.				
Name: (Last, First, MI):			_NWFSC	Student	: ID#		
DOB: Gender: Female Male (C		(Circle one)	NWFSC	Email:				
Emergency Contact:					Relations	hip:		
Emergency Contact ph	ione:				Work	Home	Cell	(Circle One)

Health History

Do you have NOW or have you EVER had any of the following? Select all that apply:

Night sweats or fever	High blood pressure	Liver disease		
Unintentional weight gain or loss	High cholesterol/lipids	Jaundice		
Convulsions/seizures or epilepsy	Swollen feet or ankles	Vomiting blood		
Fatigue	Tuberculosis	Hemorrhoids		
Numbness/tingling or weakness	Shortness of breath	Cancer		
Fainting/dizzy spells	Asthma	Growth abnormalities		
Headaches	Bronchitis	Tumor		
Paralysis	Pneumonia	Arthritis		
Stroke/blood clot	Persistent cough	Rheumatism		
Color blindness	Stomach ulcer	Bursitis		
Visual disturbances	Abdominal pain	Back trouble or back pain		
Wear eye glasses for:	Change in bowel or bladder habits	Broken bones:		
Hearing problems	Frequent or severe indigestion	Joint pain or injury:		
Sinus problems	Loss of appetite	Neck		
Chronic or frequent colds	Hernia	Shoulder		
Mouth sores	Nausea or vomiting	Arm		
Significant dental pain/problems	Blood in urine or stool	Hand		
Skin disease (infection/auto-immune)	Kidney problems (stone, infections)	Foot		
Change in wart or moles	Bladder infections (recurrent/frequent)	Нір		
History of heart problems	Genital discharge	Knee		
Chest pain or pressure	Blood disease (leukemia, lymphoma)	Mental health:		
Rheumatic fever	Anemia (including sickle cell)	Anxiety		
Scarlet fever	Diabetes	Depression		
Irregular heart beat	Thyroid problems	Substance abuse/dependence		
Heart murmur	Rectal disease	Other mental/behavioral disorders		
Other Chronic medical problems (specify): Further explanation of any checked items (continue	on reverse if necessary):			
Allergies: Surgeries:				
Medications: (currently prescribed, over-the-counter	r, herbal and supplements):			

NWFSC RADIOGRAPHY PROGRAM – HEALTH CERTIFICATE

HEALTH ASSESSMENT - CLINICAL EVALUATION

To be completed by healthcare provider (MD, DO, NP, PA)

	Height:	Weight:		BP:		HR:
Normal	Abnormal	Assessment	Normal	Abnormal		Assessment
		1. Skull, scalp, face, neck thyroid			9. Abdo	omen
		2. Nose and sinuses			10. Muso	culoskeletal
	3. Mouth (tongue, gingivae, teeth)				11. Endo	
		4. Throat and tonsils			12. Geni	
		5. Ears			13. Lym	
		6. Eyes			14. Neur	ologic
		7. Lungs and chest			15. Skin	since of information (abin bosines and)?
Eurthan commo	nts on above	8. Heart			Any other	signs of infection (skin lesions, etc.)?
Further comments on above:						
			NIZATIONS			
		ATTACH COPY OF IMMUNIZATION RECO		PORT WITH RES	SULTS OF TIT	
TUDEDCUU	CIVIN TECT (COS	Test	Date			Results
	N SKIN TEST (PPE			DDD. N	20	Por
	mentation of test Y (If history of po:				eg eg	
	mentation of CXR			CAR: NO	eg	POS
Note: PPD m		early or if history of +PPD, CXR or TB screening				
•	(dap) – within 10					
	 ,	, ca. s				
			MMR #1			
MMR IMMUI	NIZATION					
OR			MMR #2:			
ON			WIIVIIT #2.			
MUMPS IGG	TITER					
	JBEOLA) IGG TITI	ER			e:	_Non-immune:
-	ERMAN MEASLES			Immun		_Non-immune:
				Immun	e:	_Non-immune:
VARICELLA	IMMUNIATION					
OR						
-						
HISTORY OF	DISEASE					
OR			TITER REPORT	ED:		
VARICELLA T				Immun	e:	Non-immune:
VARICELLA I	IIEK		HEP B #1	inninan	с. <u> </u>	_Non initiate
HEPATITIS B		ı	HEP B #1			
• 3 requir	ed (unless notariz	zed Declination Statement is submitted).	HEP B #2			
			TILF D #2			
 Series must be started prior to start of program. 						
 Proof of series completion must be submitted to CastleBranch. 		HEP B #3				
			REPORTED:			
HEPATITIS B	TITER					
				Immun	e:	_Non-immune:
HealtherCare	Provider: Please	initial/stamp and continue to next page:				
		······································				

NAME:

REV: 02/22/2018 UH NWFSC RADIOGRAPHY PROGRAM – HEALTH CERTIFICATE

ESSENTIAL FUNCTIONS AND PERFORMANCE STANDARDS To be completed by healthcare provider (MD, DO, NP, PA)

The following standards reflect expected competencies of healthcare professionals in the work place to ensure patients' dignity and safety. Students in our programs must have the basic aptitude to meet these standards in order to develop professional skills and behaviors. **Please review standards with the student** candidate discussing his/her ability to meet ALL standards while enrolled in the program. Please initial each one and sign attestation at the bottom of the page.

ISSUE	STANDARD	EXAMPLES in HEALTHCARE FACILITIES	PROVIDER INITIALS					
Communication	Communication abilities sufficient for interaction with others in verbal, non-verbal and/or written form.	-Follow verbal and/or written instructions. -Communicate with others. -Document patient responses to care. -Consult with other healthcare providers in a professional, timely manner.						
Mobility	Physical abilities, including strength and stamina, sufficient to move from room to room and walk in hallways, and maneuver in small places.	Ability to walk to and from departments to patient rooms. -Assist in patient transport. -Perform patient care for 8-12 hours; stand for prolonged periods of time. -Push/pull equipment requiring force on linoleum &/or carpeted floors. -Stoop, bend, squat, reach overhead while maintaining balance. -Safely evacuate patients as needed in emergency situations.						
Motor Skills	Gross and fine motor abilities sufficient to provide safe and effective health care.	-Perform vital signs (manually and using automatic devices) -Perform physical assessment, safely manipulate equipment. -Pick up, grasp and manipulate small objects with control. -Perform electronic documentation and keyboarding.						
Physical Strength and Stamina	Ability to lift, carry, push or pull up to 50 pounds occasionally, 20 pounds frequently, and 10 pounds constantly.	-Lift, turn, transfer and move patients confined to bed, wheelchair or gurneys. -Assist with lifting, holding patients safely from the floor or other surfaces. -Stoop, kneel, crouch, climb, balance, stand, walk.						
Hearing	Auditory ability sufficient to monitor and assess health needs.	 -Hear blood pressure, breath sounds, heart sounds, bowel sounds. -Hear alarms, call bells and telephones. -Hear conversation with/between patients, family physicians and staff. -Hear and correctly interpret verbal communication from others. -Distinguish sounds with background noise. 						
Visual	Visual ability sufficient for observation and assessment necessary in health care.	-Read patient charts, flow sheets, monitors. -Draw up and administer medications; read small print on meds and syringes. -Assess patient skin color/changes. -Observe subtle changes in patients' conditions.						
Tactile	Tactile ability sufficient for physical assessment and to provide health care intervention.	-Perform assessment by palpation. -Start IVs, perform sterile and non-sterile procedures. -Insert urinary catheters.						
Critical, Logical and Analytical Thinking *	Critical thinking sufficient for clinical judgment.	-Interpret assessment date and respond with appropriate interventions. -Work alone and to make independent decisions that meet the standard of care. -Identify and prevent potential medication errors.						
Computer Literacy *	Ability to use computer technologies including accessing, retrieving, and communicating information.	-Email, WORD, Internet searches. -Access library database. -Using radiographic digital image management systems.						
Interpersonal *	Interpersonal abilities sufficient to interact with individuals, families, and groups from a variety of social, emotional, cultural and intellectual backgrounds.	-Emotionally stable in order to: Perceive and effectively manage stressors in the work environment. Work with families stressed by the condition of a loved one. Work with other healthcare providers in stressful situations.						
	*Healthcare Provider not required to verify compliance with these selected Essential Functions. Prospective student is to be aware that these functions are required to be met throughout the entirety of their educational career through NWFSC Radiography Program.							
Healthcare Provider (MD, DO, NP, PA) Attestation Based on my evaluation of (student candidate name), I can attest that I have discussed the above Essential Functions and Performance Standards with the student candidate and that the student candidate (Please select all that apply):stated that s/he has the ability to fully and completely meet these standardsindicated that s/he is unable to fully and completely met these standardsappears unable to fully and completely meet these standards based on my examination today.								
Provider Name		Signature/Stamp Date						

REV: 02/22/2018 UH

NAME:

NWFSC RADIOGRAPHY PROGRAM - HEALTH CERTIFICATE

LATEX SENSITIVITY QUESTIONNAIRE

	Do you have any allergies (medications or food)? If yes, please explain:	YES	NO
2.	Have you ever suffered from:		
	a. Allergic Rhinitis (runny nose)	YES	NO
	b. Allergic conjunctivitis (red, watery eyes)	YES	NO
	c. Asthma	YES	NO
	d. Difficulty breathing (wheezing)	YES	NO
	e. Eczema	YES	NO
	f. Hay fever or seasonal allergies	YES	NO
	g. Hives	YES	NO
	h. Sinus Problems	YES	NO
3.	Do you take any allergy medications, including inhalers?	YES	NO
	Do you take any allergy medications, including inhalers? Have you ever had any skin rashes or breathing problems after handling		
3. 4.			
	Have you ever had any skin rashes or breathing problems after handling	or being exposed to the foll	owing?
	Have you ever had any skin rashes or breathing problems after handling a. Gloves (latex/vinyl)	or being exposed to the foll YES	owing? NO
	Have you ever had any skin rashes or breathing problems after handlinga. Gloves (latex/vinyl)b. Band-aids	or being exposed to the foll YES YES	owing? NO NO
	 Have you ever had any skin rashes or breathing problems after handling a. Gloves (latex/vinyl) b. Band-aids c. Balloons, condoms or other rubber products 	or being exposed to the foll YES YES YES	owing? NO NO NO
	 Have you ever had any skin rashes or breathing problems after handling a. Gloves (latex/vinyl) b. Band-aids c. Balloons, condoms or other rubber products d. Bananas, kiwi, papaya, chestnuts, avocados, passion fruit 	or being exposed to the foll YES YES YES YES YES	owing? NO NO NO NO

LATEX ADVISORY: The use of latex/latex based products may exist in healthcare standard precautions and in environments such as, but not limited to, Health Sciences classrooms and training labs, hospitals, healthcare facilities, laboratories, clinical areas, and medical/dental offices. Individuals with latex allergies should seek expert advice from their healthcare provider so that they may receive information to make an informed decision regarding their exposure to latex in the health care field.

NAME:

REV: 02/22/2018 UH NWFSC RADIOGRAPHY PROGRAM – HEALTH CERTIFICATE

NORTHWEST FLORIDA STATE COLLEGE RADIOGRAPHY PROGRAM MEDICAL RELEASE

To be completed by student.

THIS FORM MUST BE NOTARIZED.

I grant permission to the Health Department or local hospital or medical doctor to render any emergency treatment to me that is deemed necessary.

I understand that I am responsible for any costs incurred and the College is not financially obligated.

Print Name	Signatu	re (Sign in ink in the p	resence of Notary Public)	Date		
Sworn to and subscribed to me thi	s	day of		, 20		
		STAMP:				
Signature of Notary Public						
*Student Health Insurance	e Information: (v	write N/A if necess	ary)			
Primary:						
Company Name	Policy Number		Insurance Address/Phone			
Secondary (if applicable):						
Company Name	Policy Number		Insurance Address/Phone			
*Please note that you are not required to have health insurance. However, you are still responsible for any costs incurred.						
NAME:		REV: 02/22/2018 UH	NWFSC RADIOGRAPHY PROGRAM – HEA	ALTH CERTIFICATE		

EQUAL OPPORTUNITY DATA:

This information is optional and is gathered for statistic and reporting purposes only and does not in any way affect your candidacy for program enrollment.

Name:		A	ge:	Se	x: (circle one)	Male	Female
Marital Status: (circle one) Sing	gle Marrie	ed Widow	Divorced				
Race: (Check all that apply)							
Black Native American White Hispanic Black Hispanic Caucasian Asian/Pacific Islander							
Number of Children:	Ages:						

Student Attestation:

This record will become part of the student's NWFSC Radiography Program file and disclosed to school officials with legitimate interest.

_____(student candidate name), hereby represent that each answer to a question herein and all other ١,__ information otherwise furnished is true and correct. I further represent that such answers and information constitute a full and compete disclose of my knowledge with respect to the guestion or subject to which the answer or information relates. I understand that any incorrect or false statements or information furnished by me will subject me to disgualification at any time.

_____(student candidate name), also attest that I have the ability to fully and completely meet the I, Radiography Program Essential Functions and Performance Standards as outlined on page 3 of this document while enrolled in the program.

NOTE:

Please submit entire ORIGINAL document, with all pages stapled in order, to the Radiography Program office by the published deadline. Copies will NOT be accepted.

Other forms ("Hepatitis B Vaccine Declination" or "Health Screening Questionnaire for History of Positive TB Skin Test") are available in the program office and/or on the NWFSC Radiography website.

NAME:

REV: 02/22/2018 UH NWFSC RADIOGRAPHY PROGRAM – HEALTH CERTIFICATE

Northwest Florida State College Radiography Students Health Screening Questionnaire for History of Positive TB Skin Test

The current CDC guidelines no longer require biannual chest x-ray screening. It is believed that once a normal chest x-ray has been achieved and documented, it is more important to review common signs and symptoms of pulmonary tuberculosis and assess for risk factors.

If you have had a positive TB skin test, a normal chest x-ray report must be in your student file. This questionnaire must be completed on a yearly basis after the chest x-ray. Please answer the following questions and return this form to the Nursing or Allied Health Office.

Name		_ Date		
When did you convert to a positive PPD?	When w	When was your last chest x-ray?		
Results:				
Are you experiencing any of the follow	wing:			
Ongoing night sweats No	Yes			
If yes, are you under treatment?	With whom?	Diagnosis	—	
Unexplained weight loss No	Yes			
If yes, are you under treatment?	With whom?	Diagnosis	_	
Chronic fatigue No	_Yes			
If yes, are you under treatment?	With whom?	Diagnosis	_	
Persistent cough No	Yes			
If yes, are you under treatment?	With whom?	Diagnosis	_	
Curr	ent & Past Medical	History		
1. Are you currently on long-term steroid the	rapy? No	Yes		
2. Are you currently on chemotherapy?	No	Yes		
3. Have you had a partial gastrectomy?	No	Yes		
4. Are you diabetic?	No	Yes		
5. Do you have a drinking problem?	No	Yes		
6. What health problems have you had in the	e past?			
I declare that my answers and statements a	re correctly recorded	l, complete, and true to the best of my		
knowledge.				
Signature		Date	-	

Results Reviewed by

Date _____

NORTHWEST FLORIDA STATE COLLEGE – Radiography Program

HEPATITIS B VACCINE DECLINATION

Occupational Safety and Health Administration (OSHA) Standard Number 1910.1030 App A

I understand that due to my occupational exposure to blood or other potentially infectious materials, I may be at risk of acquiring hepatitis B virus (HBV) infection. I have been given the opportunity to be vaccinated with the Hepatitis B vaccine, however, I decline Hepatitis B vaccination at this time. I understand that by declining this vaccine, I continue to be at risk of acquiring Hepatitis B, a serious disease. If, in the future I continue to have occupational exposure to blood or other potentially infectious materials and want to be vaccinated with Hepatitis B vaccine, I can receive the vaccination series.

Student Name (Print)	Student Signature (in presence of witness)	Date
STATE OF FLORIDA		
County of		
The foregoing instrument was acknowle	edged before me thisday of	, 20
by	(name of person acknowledging).	
(Select one of the below):Personally known		
OR		
Produced Identification. Id	entification type:	

Witness Signature

Date